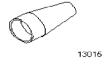
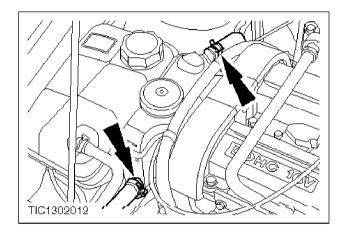
Fluid Hoses - Power Steering - Remove And Install (13 442 0)

Special Tools



13-015 Expander, Teflon seal



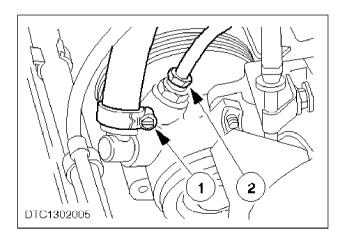
Remove



Disconnect the battery negative lead.

Disconnect the two fluid reservoir hoses.

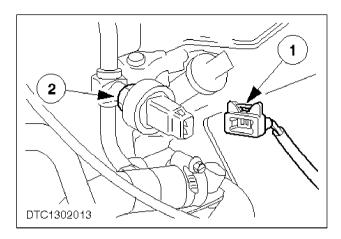
Allow the fluid to drain into a suitable container.



Vehicles fitted with Zetec engine

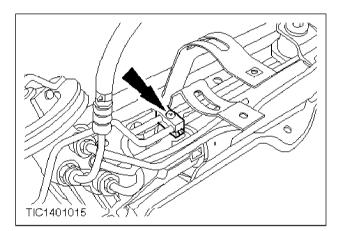
2. Disconnect the pipe and hose from the power steering pump.

- 1 Disconnect the low pressure hose.
- Allow the fluid to drain into a suitable container.
- 2 Disconnect the high pressure pipe.



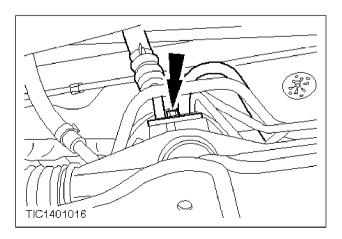
Switch - Pressure - Power Steering - Remove (33 611 0)

- **c** 3. Remove the power steering pressure switch.
 - 1 Disconnect the pressure switch multiplug.
 - 2 Remove the pressure switch.



All vehicles

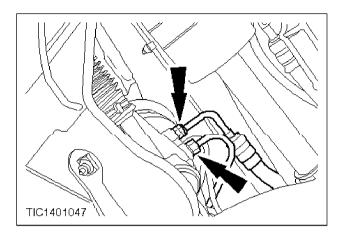
4. Disconnect the power steering gear pipes from the clamp (one screw).



Vehicles with TRW steering gear

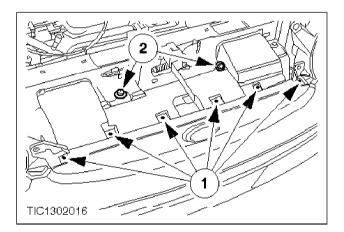
c 5. Remove the power steering gear pipe clamp plate (one bolt).

Allow the fluid to drain into a suitable container.



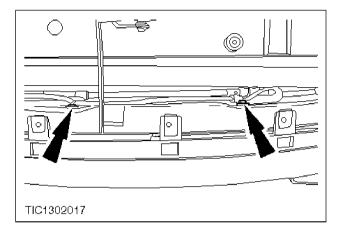
Vehicles with Wuelfrath steering gear

Disconnect the power steering gear pipe unions from the steering gear valve body.
Allow the fluid to drain into a suitable container.



Vehicles with fluid coolers

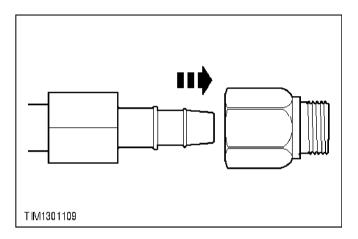
- C 7. Remove the crossmember and radiator grilles.
 - 1 Remove the six crossmember grille retaining screws.
 - 2 Remove the two remaining radiator grille retaining screws.



c 8. Remove the fluid cooler retaining bolts.

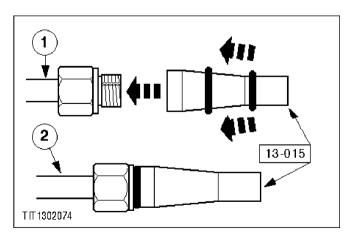
All vehicles

9. Lift out the hoses.

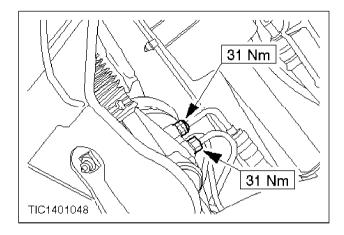


Install

C 10 When necessary, if the fluid pipes are being renewed push the new pipes into the new unic

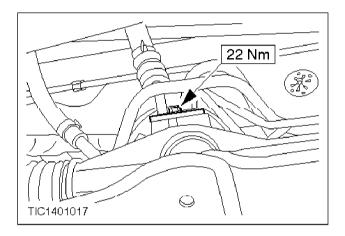


- c 11 When necessary, renew the union sealing rings.
 - 1 Push the sealing ring onto the tool.
 - 2 Locate the tool on the union and push on the sealing ring.
 - 12 Refit the components in reverse order.



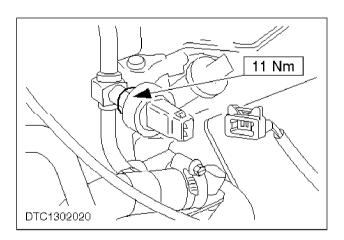
Vehicles with Wuelfrath steering gear

C



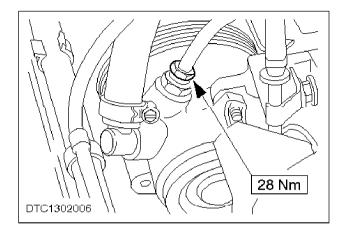
Vehicles with TRW steering gear

C



All vehicles

Switch - Pressure - Power Steering - Install (33 611 0)



Vehicles fitted with Zetec engine

