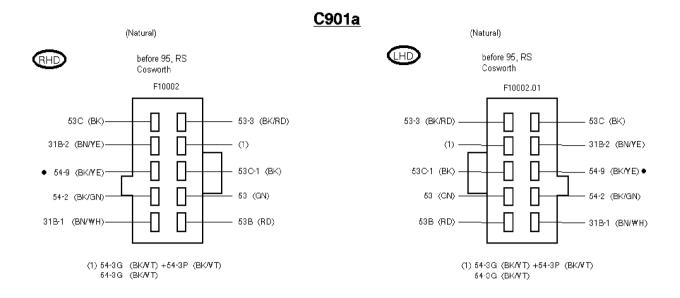

C901a - P91 Central junction box (CJB)



C901b - P91 Central junction box (CJB)

C901b



C901c - P91 Central junction box (CJB)

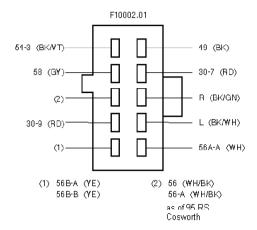
C901c

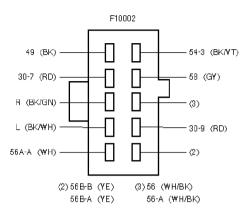


before 95, RS Cosworth

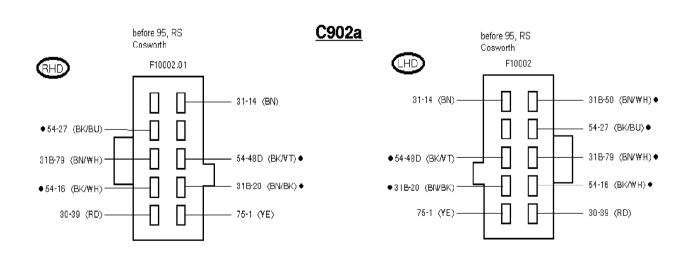


before 95, RS Cosworth

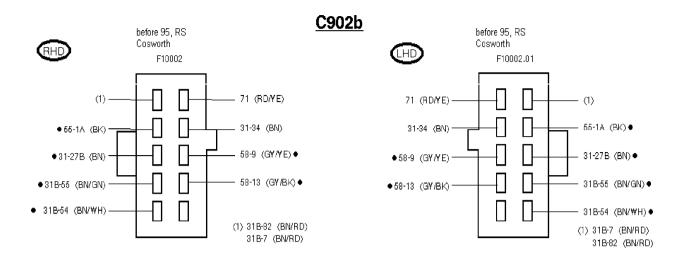




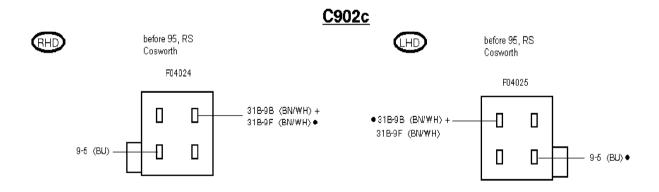
C902a - P91 Central junction box (CJB)



C902b - P91 Central junction box (CJB)




C902c - P91 Central junction box (CJB)

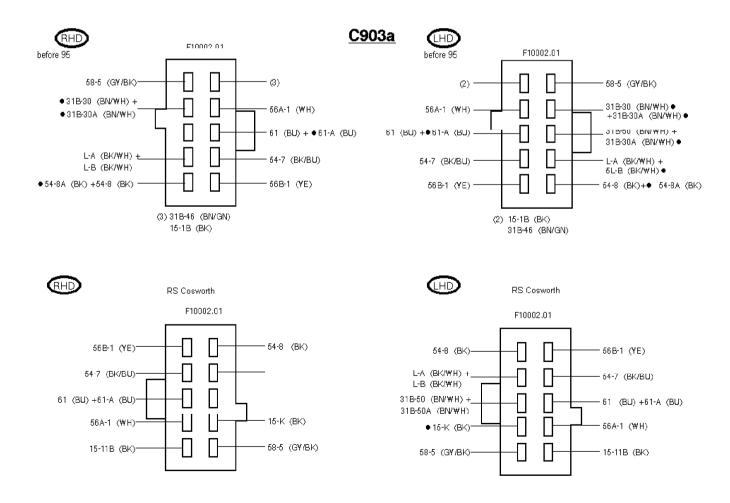


C902d - P91 Central junction box (CJB)

C902d



C903a - P91 Central junction box (CJB)

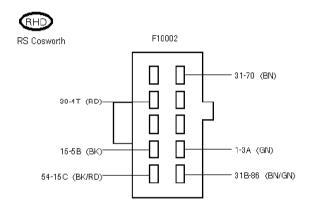


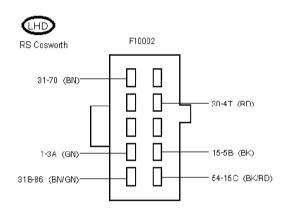
C903b - P91 Central junction box (CJB)

F10002 ### F1

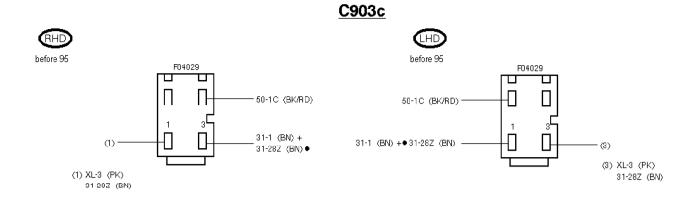
F10002 • 15-13A (BK/RD) 15-1 (BK) +• 15-1B (BK) • 30-28C (RD) • 50-1A (BK/RD) (1) 54-12 (BK/RD) 16-12A (BK/RD)


C903b





C903c - P91 Central junction box (CJB)



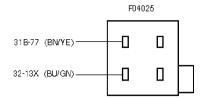


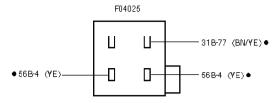
C903d - P91 Central junction box (CJB)



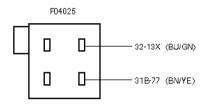




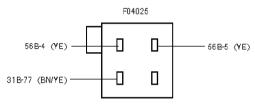












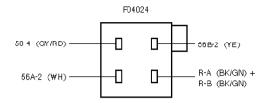
C903e - P91 Central junction box (CJB)

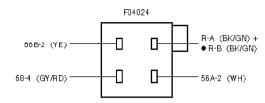




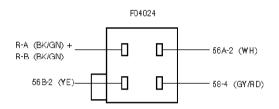




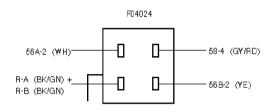




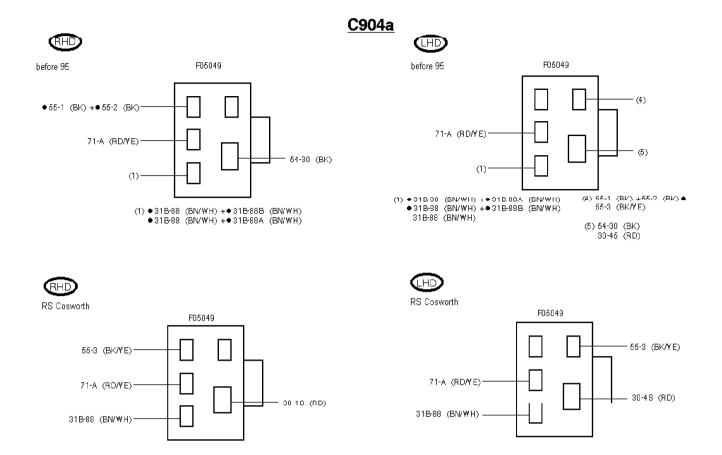




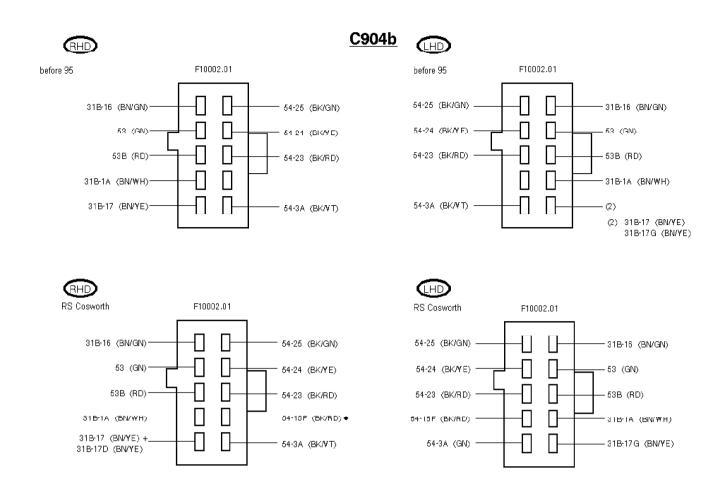




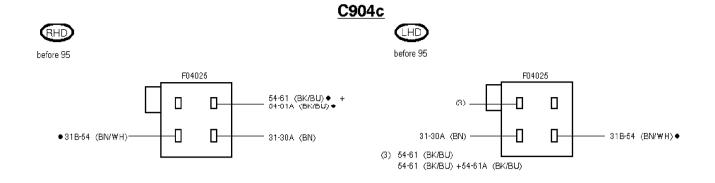
C904a - P91 Central junction box (CJB)



C904b - P91 Central junction box (CJB)



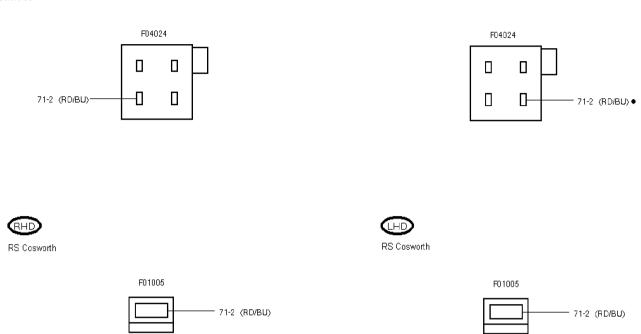
C904c - P91 Central junction box (CJB)



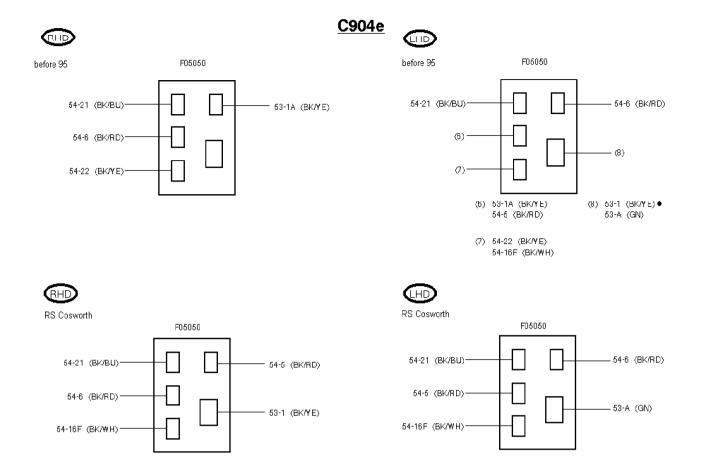


C904d - P91 Central junction box (CJB)



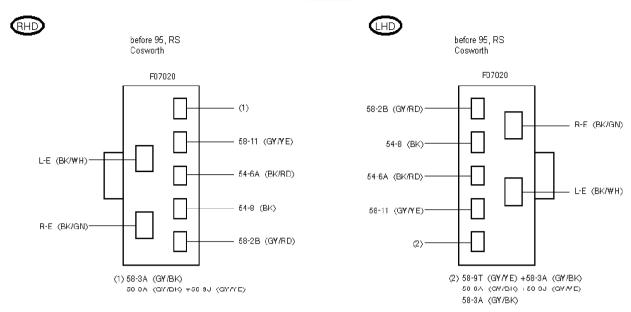


C904e - P91 Central junction box (CJB)

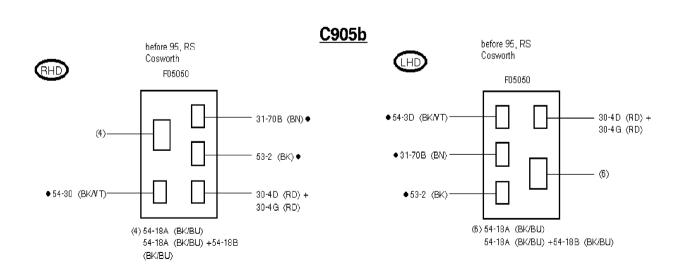


C905a - P91 Central junction box (CJB)

C905a



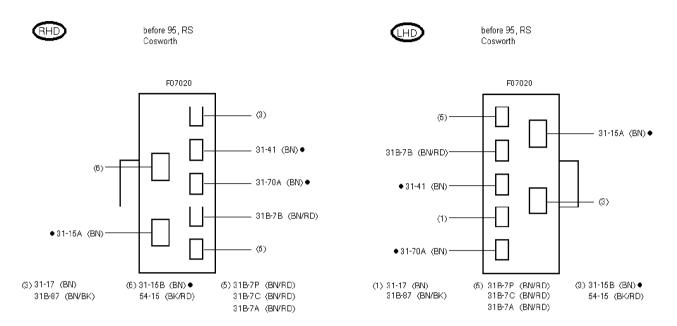
C905b - P91 Central junction box (CJB)



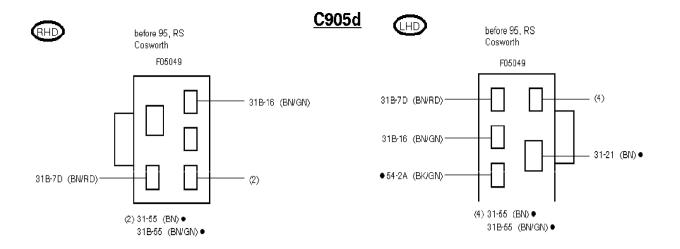
Printed by BoltPDF (c) NCH Software. Free for non-commercial use only.

C905c - P91 Central junction box (CJB)

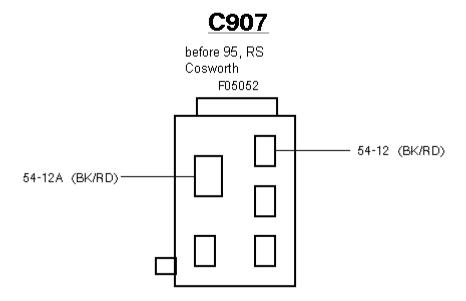
C905c

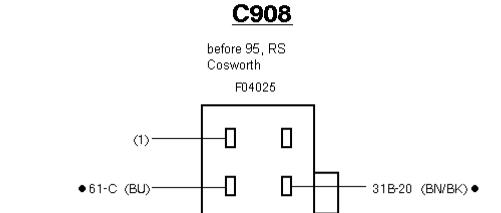


C905d - P91 Central junction box (CJB)



C907 - P91 Central junction box (CJB)



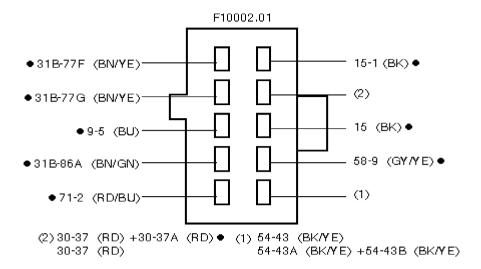


(1) 54-48D (BKNT) 54-48C (BKNT)

C909a - P91 Central junction box (CJB)

C909a

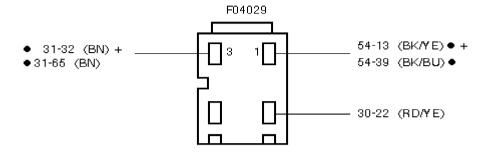
before 95, RS Cosworth



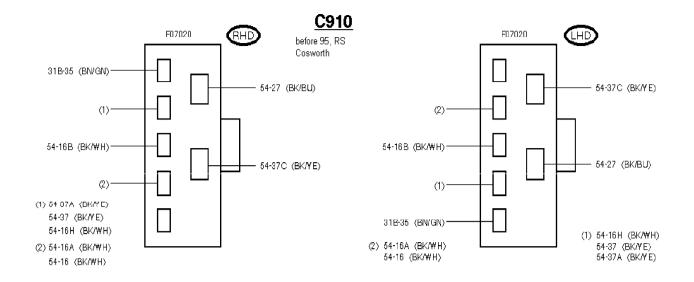
C909b - P91 Central junction box (CJB)

C909b

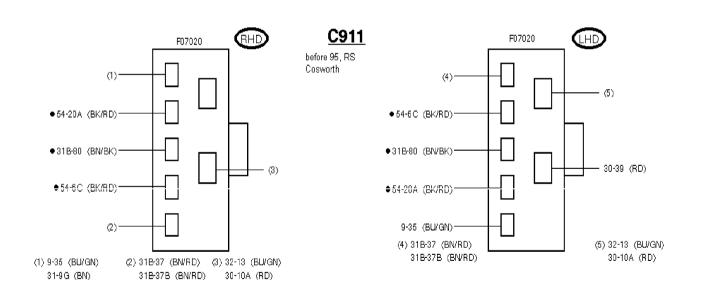
before 95, RS Cosworth



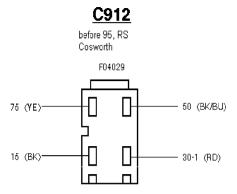
C910 - P91 Central junction box (CJB)




C911 - P91 Central junction box (CJB)



C912 - P91 Central junction box (CJB)



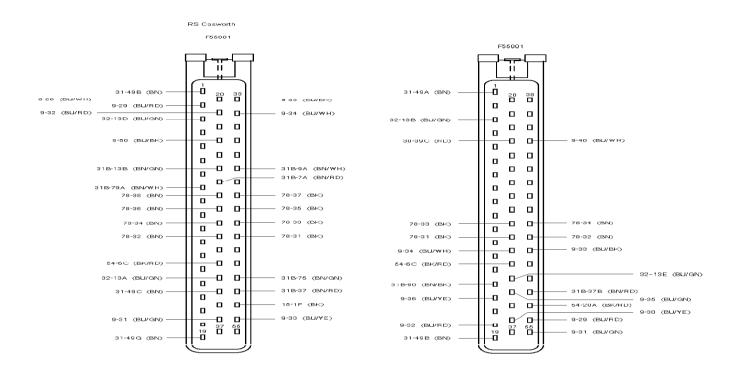
C915 - A15 EEC IV module



Printed by BoltPDF (c) NCH Software. Free for non-commercial use only.

C916 - A7 ABS Control module

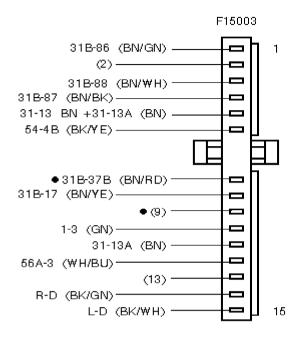
C916



C920a - A70 Instrument cluster

C920a

before 95 1/2

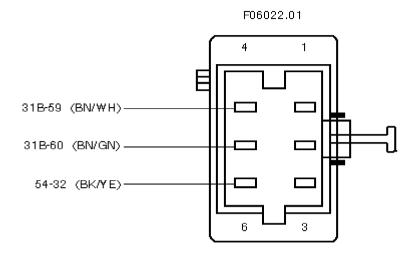


- (2) 61-B (BU) 61-A (BU)
- 31B-93 (BN/WH)
- (9) 31B-92 (BN/WH) (13) 58-9K (GY/YE) 58-10A (GY)

C920b - A70 Instrument cluster

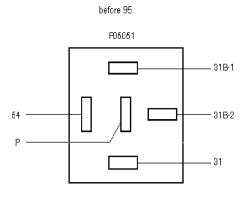
C920b

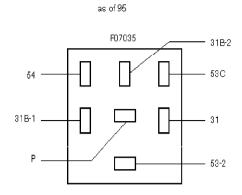
before 95 1/2



C1152 - K11 Intermittent wiper relay, front

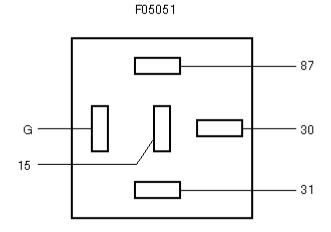
C1152





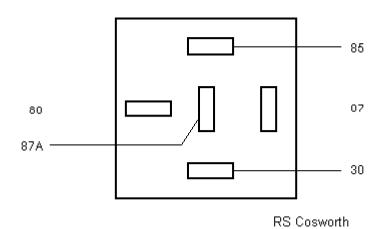
C1153 - K1 Rear window heater relay

C1153



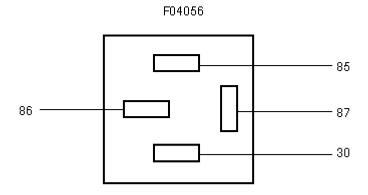


F05051

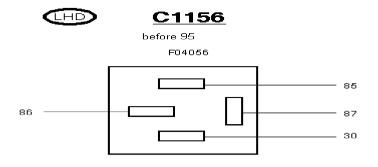


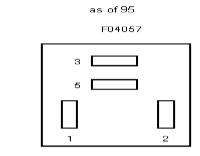
C1155 - K25 ABS Pump relay

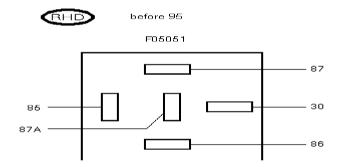
<u>C1155</u>



C1156 - K37 Main beam relay



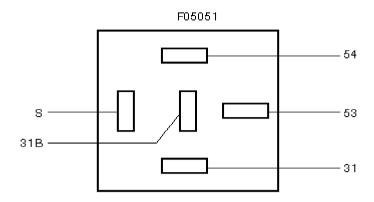




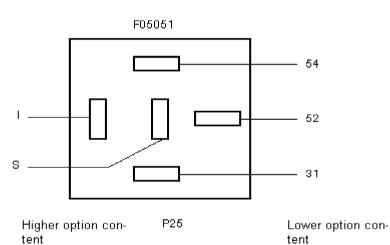
C1157 - K9 Intermittent wiper relay, rear, P25 Busbar for rear window wiper relay

C1157

before 95



as of 95



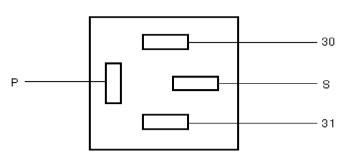
K9

C1158 - K13 Power hold relay



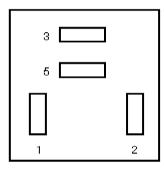
before 95

F04056



as of 95

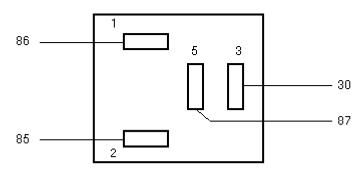
F04057



C1159 - K4 Fuel pump relay

C1159

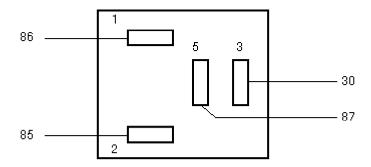
F04057



C1160 - K84 Engine run relay

C1160

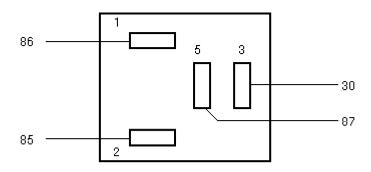
F04057



C1161 - K32 A/C Wide Open Throttle (WOT) relay, P30 Busbar for Diesel with A/C

<u>C1161</u>

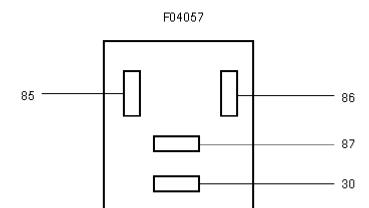
F04057



C1162 - K81 Cold advance relay

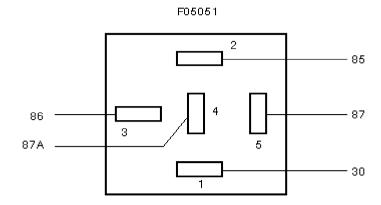
C1162

before 95



C1163 - K78 Dim-dip relay I, P24 Busbar LHD, K80 Daytime running lamps relay (parking lamps)

<u>C1163</u>



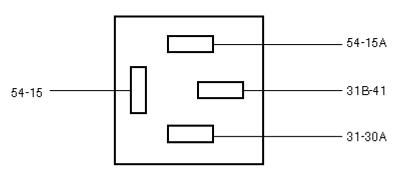
RHD 1/78

Scandinavian K80



C1166 - K95 Fuel pump relay 4x4

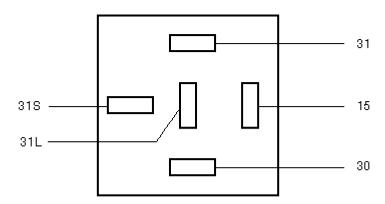
F04056



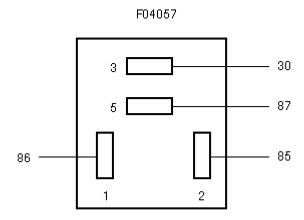
C1167 - K96 Delayed interior light relay, P31 Busbar for interior light w/o delay function

<u>C1167</u>

F05051

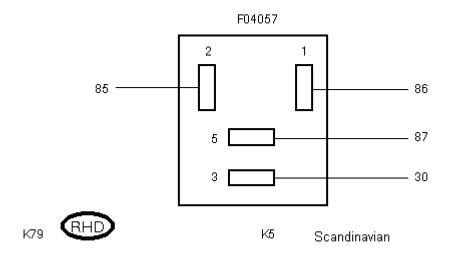


C1169 - P22 Busbar for rear fog lamp

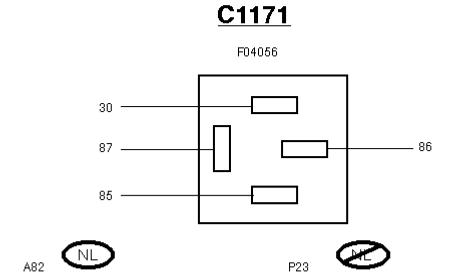


C1170 - K79 Dim-dip relay II, K5 Daytime running lamps relay (DTRL)

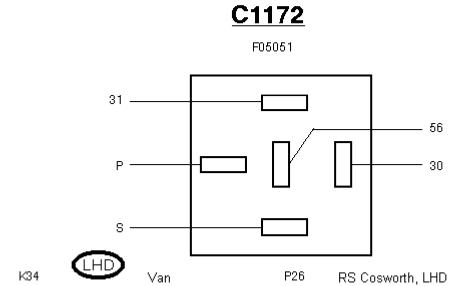
<u>C1170</u>



C1171 - A82 Front fog lamp module, P23 Busbar for front fog lamp

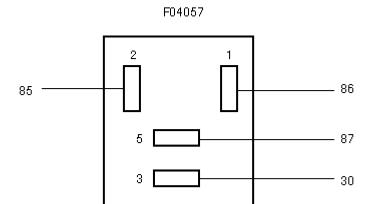


C1172 - K34 Headlamp cleaning relay, P26 Busbar for headlamp washer

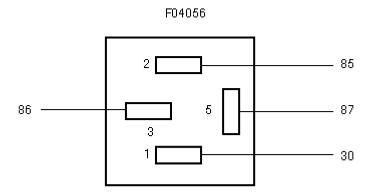


C1173 - K36 Dip beam relay

<u>C1173</u>



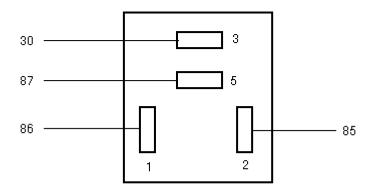
C1174 - K94 Start inhibit relay, P27 Busbar for manual transmission



C1175 - K26 Front fog lamp relay

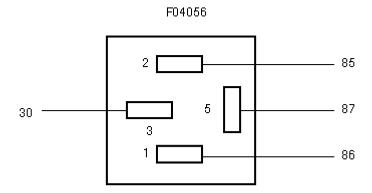
<u>C1175</u>

F04057



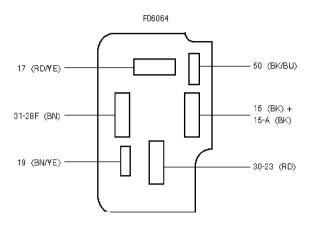
C1176 - K41 Ignition relay

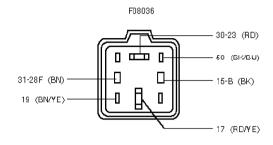
<u>C1176</u>



C1179 - K70 Pre-glow relay Diesel

before 95 as of 95

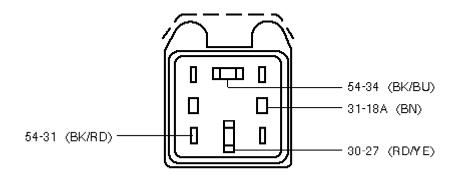




C1182 - K45 Engine cooling fan relay

C1182 (Dark green)

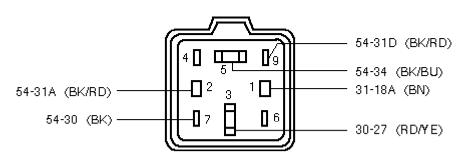
F08025



C1183 - K59 A/C Relay

C1183 (Green)

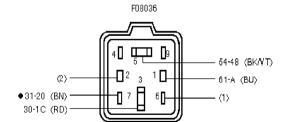
F08036



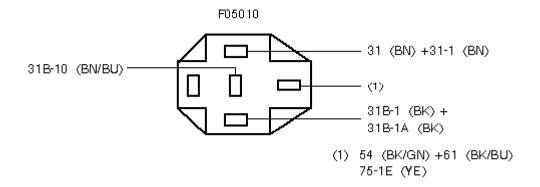
C1184 - K3 Heated front windscreen relay

C1184

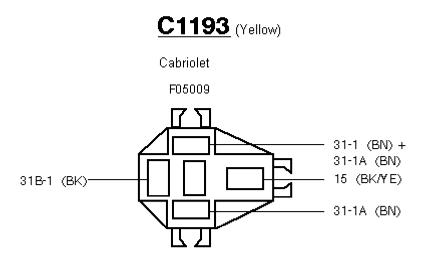
- (1) 31B-20 (BN/BK) 54-58 (BK/GN)
- (2) 31-20 (BN) 31B-20 (BN/BK)



C1192 (Green)



C1193 - K102 Power roof relay IV

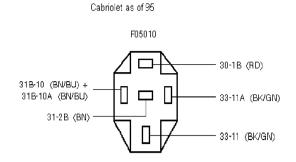


C1194 - K99 Power roof relay I

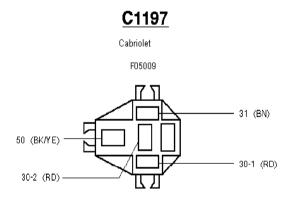
C1194 Cabriolet before 95 Cabriolet as of 95 F05010 F06010 61-1B (BK/BU) 30-1A (RD) 31-2A (BN) ┨┢ 31B-10A (BN/BU) 32-11A (BK/GN) 30-2 (RD) 31B-10 (BN/BU) 31-2A (BN) 30-1A (RD) 32-11 (BK/BU)

31-2B (BN) 15 (BK) 31B-10 (BN/BU) + 31B-10A (BN/BU) 30-1B (RD)

Cabriolet before 95



C1197 - K103 Power antenna relay



C1198 - K85 Assembly alarm relay - cabriolet

Cabriolet before 95

Cabriolet as of 95

F05010

31B-77C (BN/YE)

31B-77D (BN/YE)

31B-77E (BN/YE)

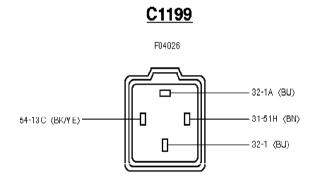
31B-77E (BN/YE)

31-19A (BN) + 31-19B (BN)

31-19A (BN) + 31-19B (BN)

31-19A (BN) + 31-19B (BN)

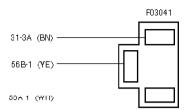
C1199 - K86 Power window adjust relay

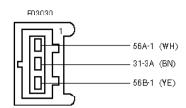


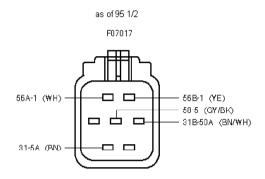
C1205 - E1 LH Headlamp

Lower option content, before 95 1/2

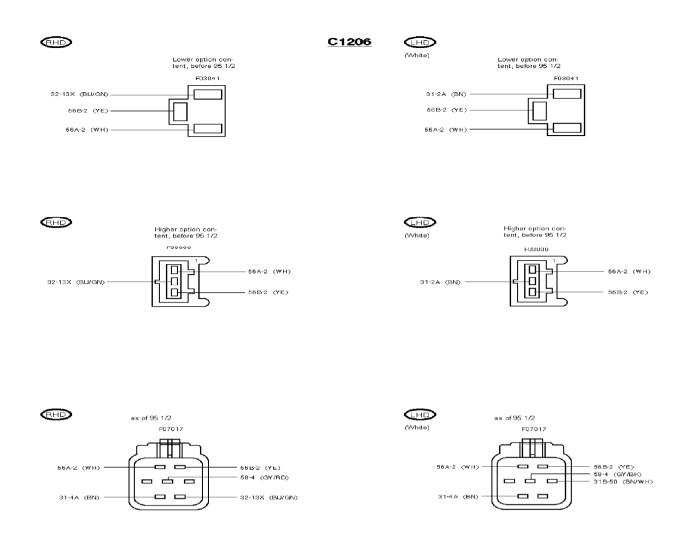




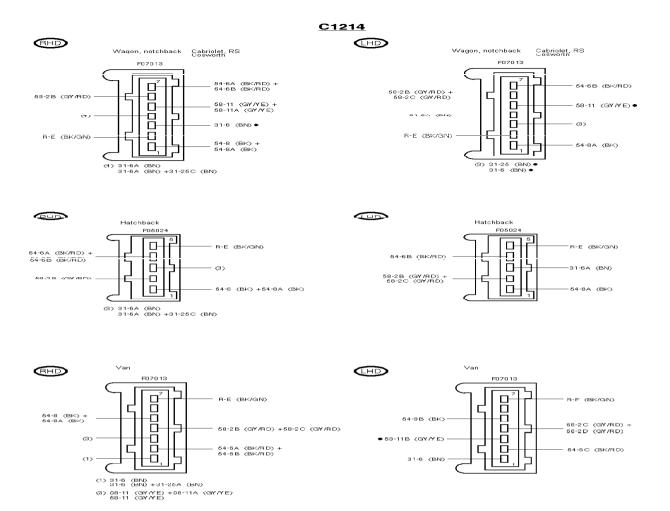




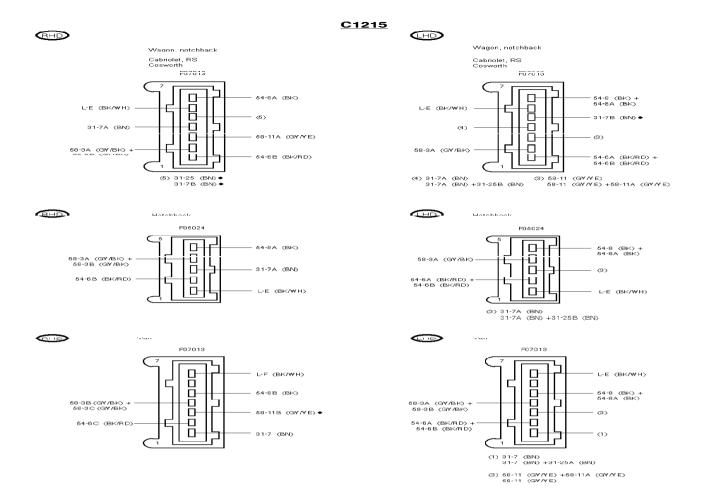
C1206 - E7 RH Headlamp



C1214 - E10 Rear lamp assembly right



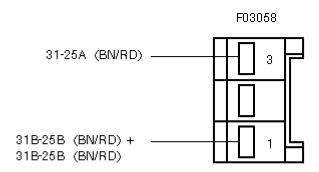
C1215 - E9 Rear lamp assembly LH



C1224a - E87 Cargo space lamp

C1224a

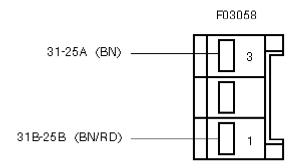
Van



C1226a - E19 Interior lamp rear

C1226a

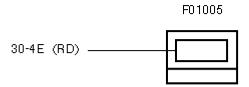
Wagon



C1224b - E87 Cargo space lamp

C1224b

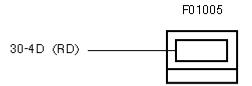
Van



C1226b - E19 Interior lamp rear

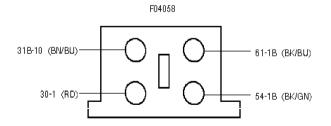
C1226b

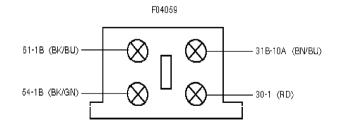
Wagon

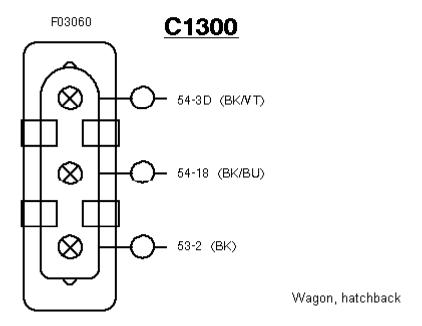


C1292

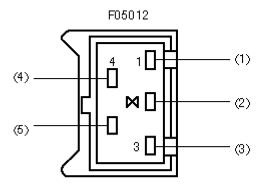
C1292





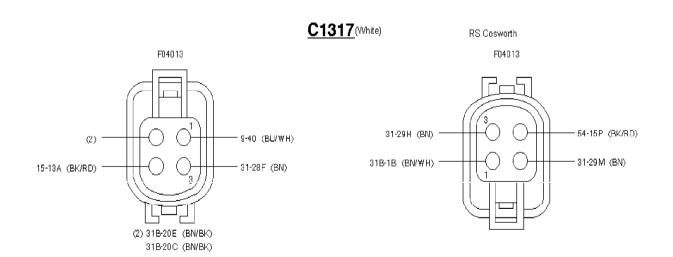


C1311 - A31 Fuel tank unit

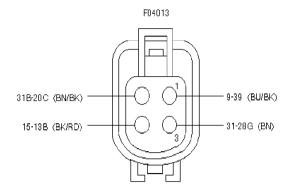


- (1) 31-67A (BN) 31-67 (BN) 31-37B (BN)
- (2) 31B-55 (BN/GN) 31-55 (BN) 31B-55A (BN/GN)
- (3) 54-15 (BK/RD) 31-15 (BN) 54-15B (BK/RD)
- (4) 31-37 (BN) 31-37C (BN)
- (5) 31B-87 (BN/BK) 31-17 (BN) 31B-87A (BN/BK)

C1317 - B59 HEGO 1 sensor




C1318 (White)

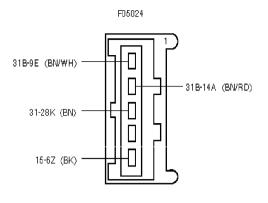


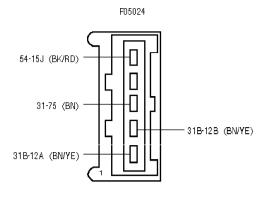
C1319 - B11 Vehicle speed sensor (VSS)

C1319



C1328 - B22 Mass Air Flow (MAF) sensor

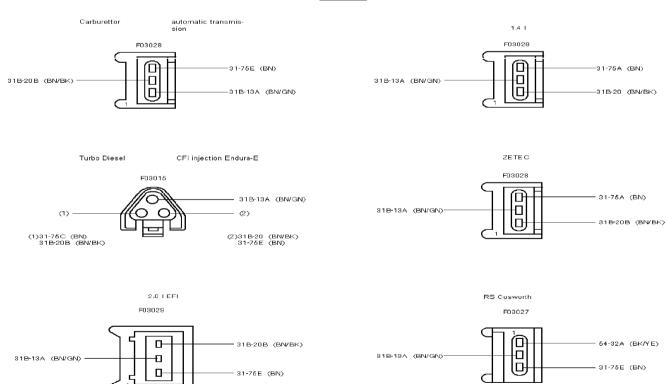




RS Cosworth

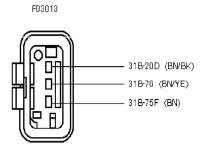
C1329 - B8 Throttle Position Sensor (TPS)

C1329



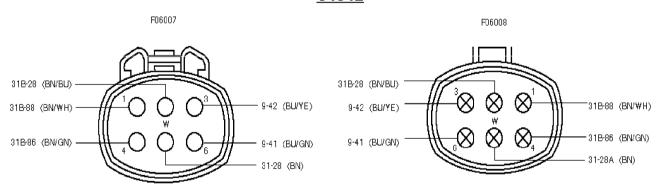
C1331 - B2 Manifold Absolute Pressure (MAP) sensor

C1331

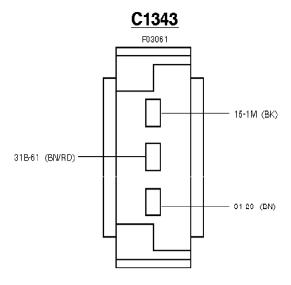


C1342

C1342



C1343 - B41 Camshaft position sensor



C1344 - B19 Fuel sender

C1344



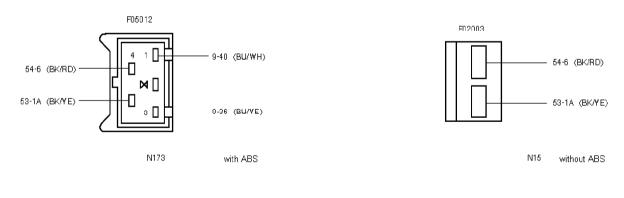
C1352 - N1 Brake fluid level switch

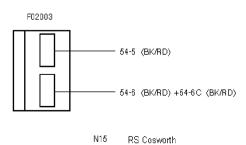
F03029

31-17 (BN/YE) 31-16 (BN/GN)

C1353 - N15 Stop lamp switch, N173 ABS Pedal travel sensor/stop lamp switch

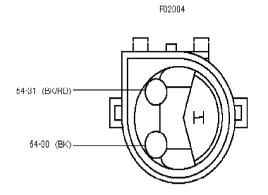
C1353

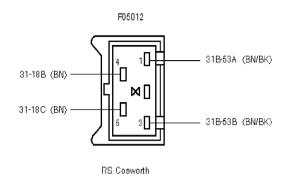




C1357 - N169 Engine cooling fan temperature switch

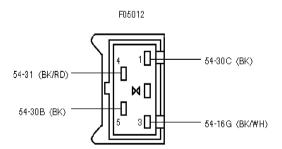
C1357



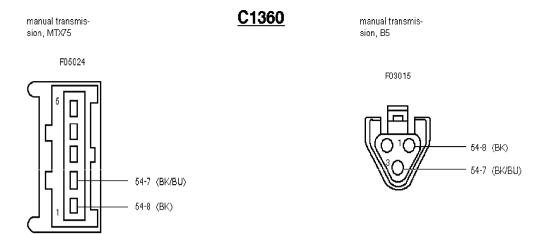


C1358 - N202 A/C Cooling fan temperature switch

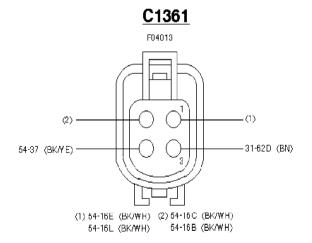
C1358




C1360 - N19 Reversing lamps switch



C1361 - N159 De-icing switch

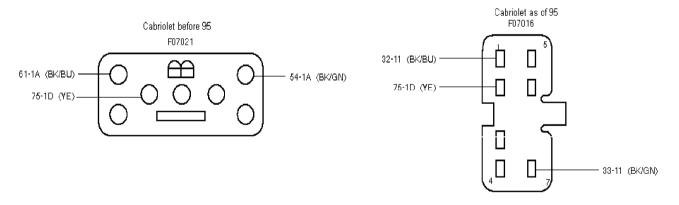


C1362 - N160 A/C Pressure control switch

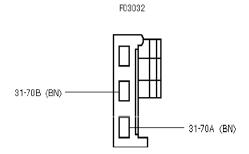


C1367 - N189 Power roof switch

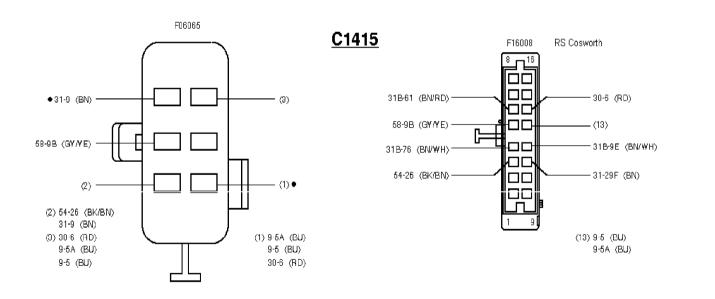
C1367



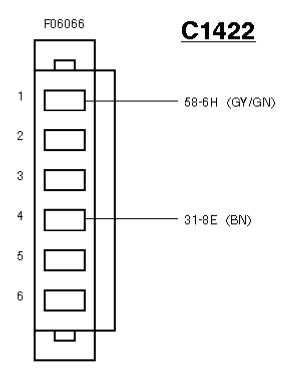
C1377 - N61 Inertia switch



C1415 - A39 Clock

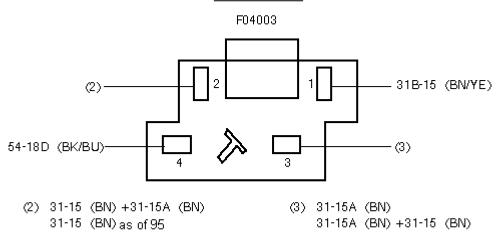


C1422 - N14 Heater blower switch

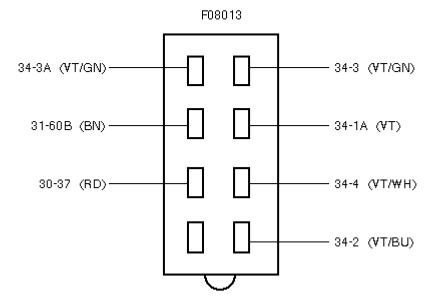


C1502a - N10 Rear window heater switch

C1502a

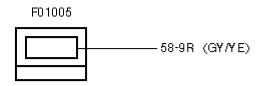


C1500 - N193 Power mirror adjust switch



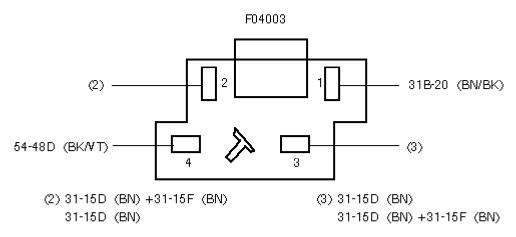
C1502b - N10 Rear window heater switch

C1502b



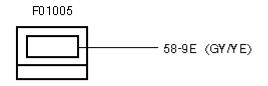
C1503a - N91 Windscreen heater switch

C1503a



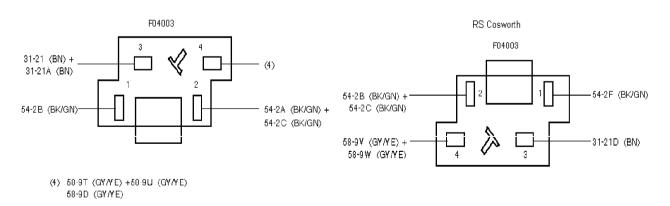
C1503b - N91 Windscreen heater switch

C1503b

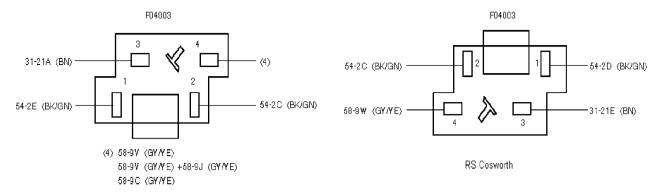


C1504 - N171 Heated seat switch, driver side

C1504



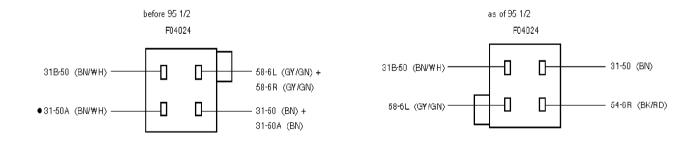
C1505 - N172 Heated seat switch, passenger side



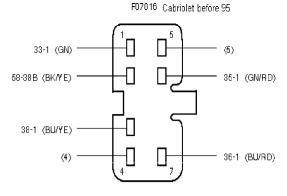
C1506 - N13 Headlamp levelling switch



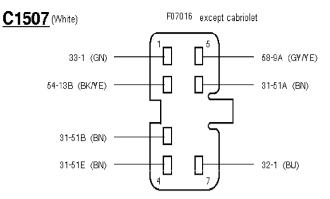
C1506



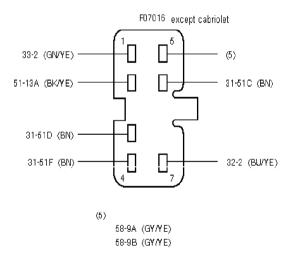
C1507 - N182 Power window switch, driver side front

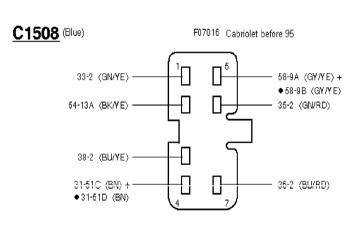


- (4) 31-51E (BN) +31-51F (BN) 51-51E (BN)
- (5) 58-9D (GYME) +58-9C (GYME) 58-9D (GYME)

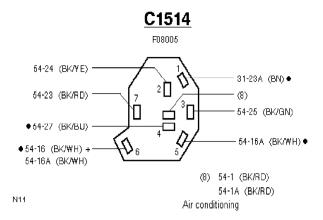


C1508 - N181 Power window switch, passenger side front

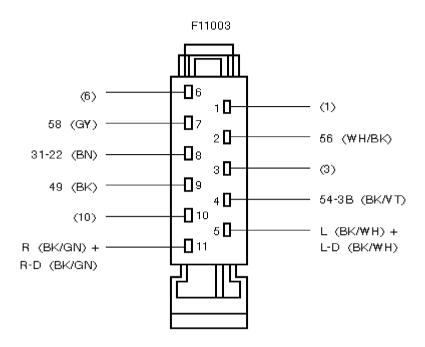




C1514 - N14 Heater blower switch, N73 Heater blower switch



C1519 - N150 Headlamp, turn lamp, horn, wiper switch

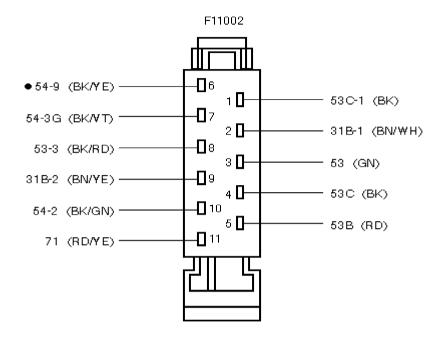


(6) 30-7 (RD) 30-7B (RD) as of 95 (1) 56B-A (YE) 56B-B (YE)

(10) 30-9 (RD) 30-9B (RD) (3) 56A (₩H) 56A-A (₩H)_{as of}95

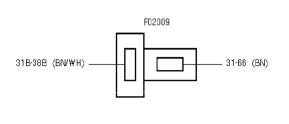
C1520 - N150 Headlamp, turn lamp, horn, wiper switch

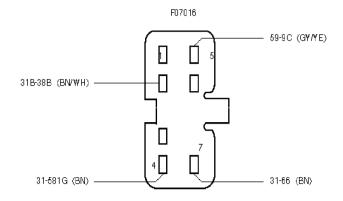
C1520 (White)



C1540 - N155 Tailgate/decklid release switch

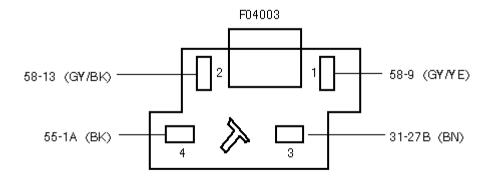
C1540 before 95 1/2 as of 95 1/2



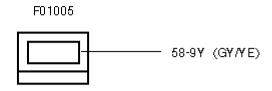


C1542a - N56 Front fog lamp switch

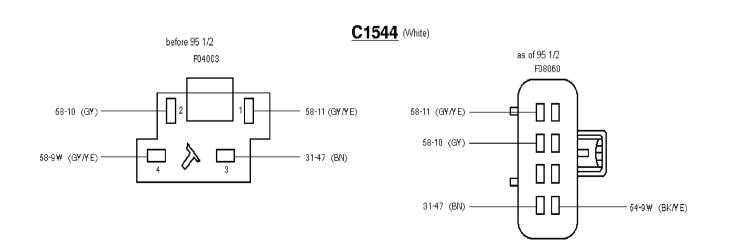
C1542a



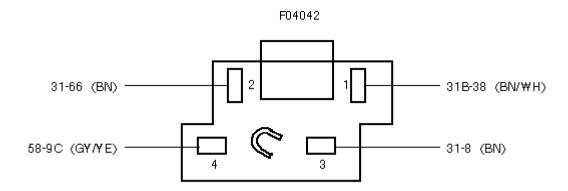
C1542b



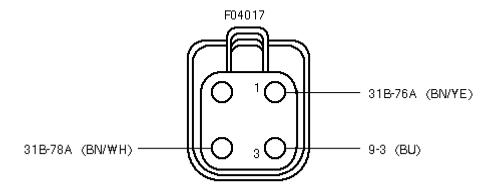
C1544 - N5 Rear fog lamp switch



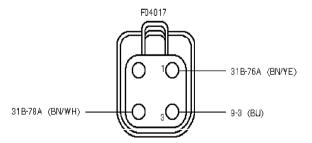
RS Cosworth

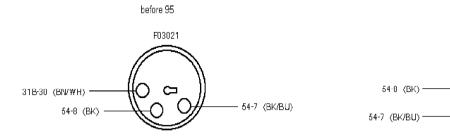


C1556 - N204 Door lock switch, driver side



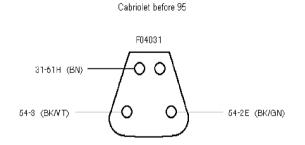
C1558 - N205 Door lock switch, passenger side

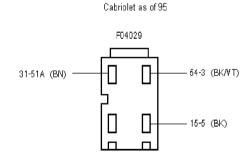




C1570 - N185 Power window inhibitor switch

C1570





as of 95

F05008

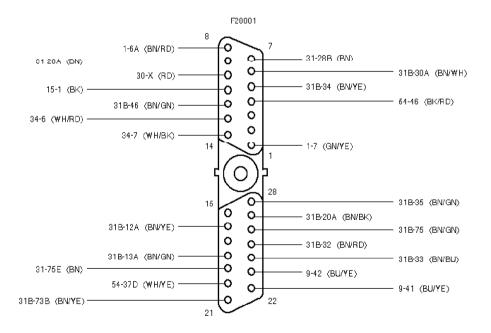
- 31B-30 (BN/₩H) - 31B-30C (BN/₩H)

C1572 (Black)

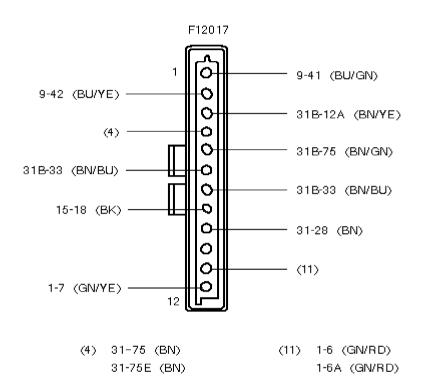


C1601 - A78 ESCP III Ignition module

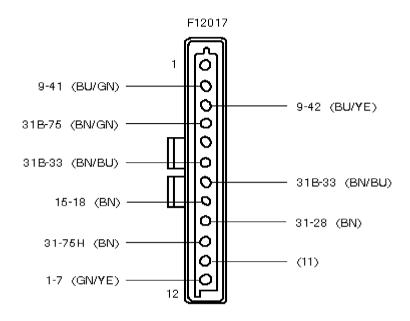
C1601



Printed by BoltPDF (c) NCH Software. Free for non-commercial use only.

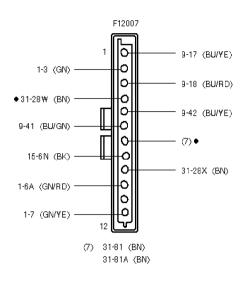


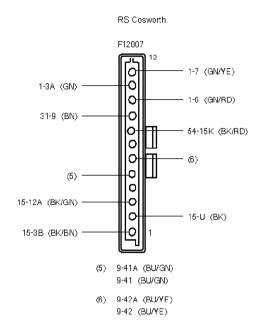
C1603 - A6 ESC II Ignition module



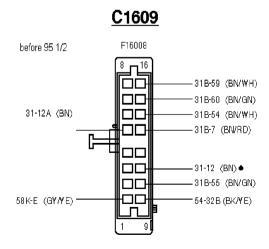
(11) 1-6 (GN/RD) 1-6A (GN/RD)

C1606 - A23 Electronic DIS module

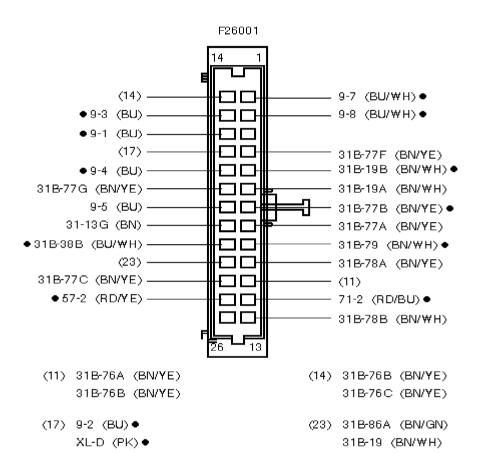




C1609 - A36 Auxiliary warning module

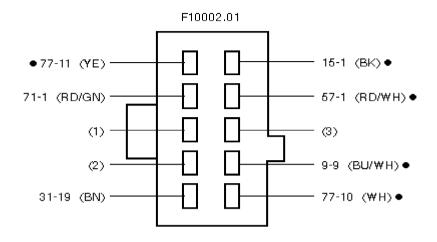


C1610a



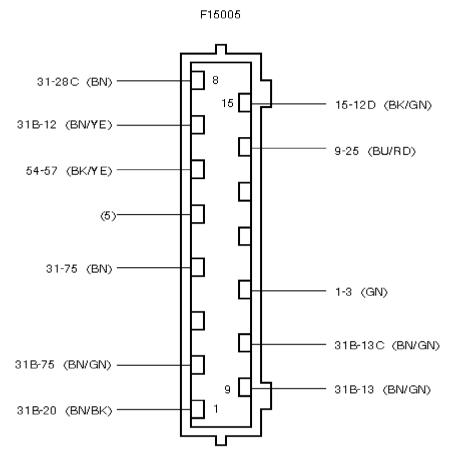
C1610b - A77 Anti-theft/central locking module

C1610b



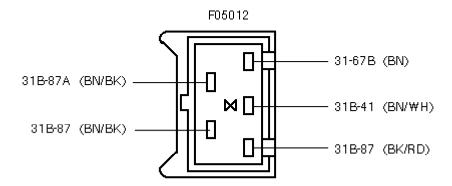
- (1) 30-22E (RD/YE) 30-22 (RD/YE)
- (3) 15-1 (BK) 15-3 (BK)
- (2) 15 (BK) 15-3A (BK)

C1611 - A75 Electronic diesel control module (EDC)

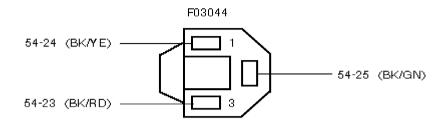


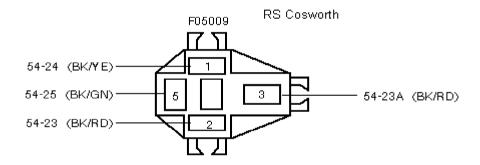
(5) 9-20 (BU/GN) 9-20 (BU/GN) +9-20A (BU/GN)

C1632 - A32 Additional fuel tank unit



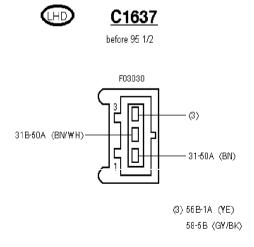
C1629 - M3 Heater blower motor



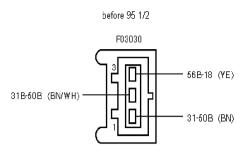


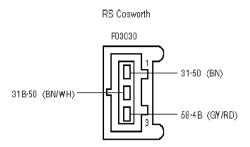
C1635 - M46 Windscreen wiper motor

C1637 - M1 Headlamp alignment motor, left

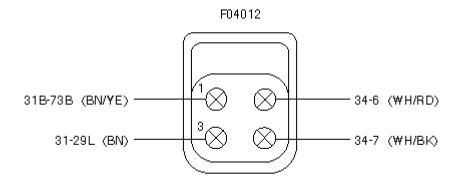


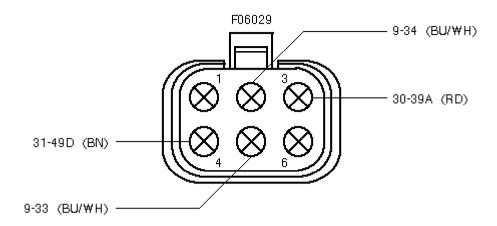
(HD) C1638





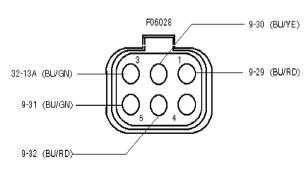
C1640 - M70 Throttle control motor

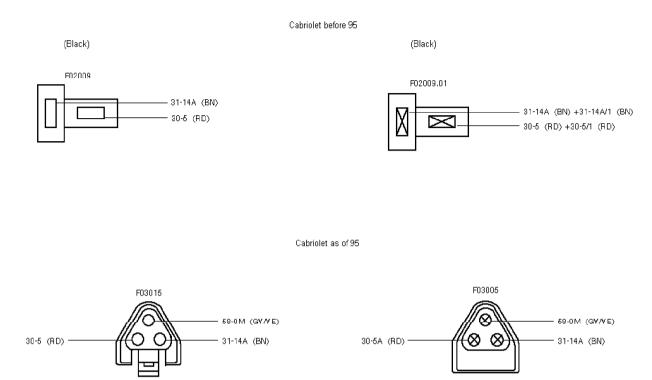




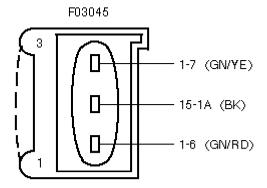
C1649 - A8 ABS Hydraulic control unit

<u>C1649</u>



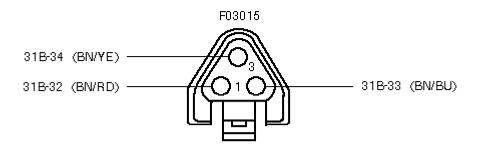


C1916 - T3 DIS Ignition coil

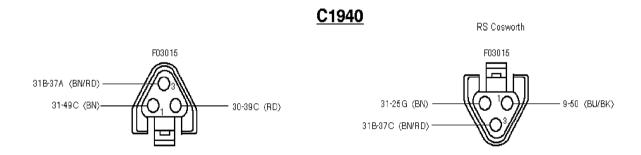


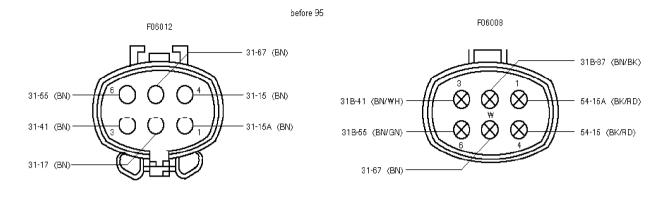
C1922 - P6 Octane adjust plug, P21 Idle adjust plug

2,0 LEFT



C1940 - D16 ABS Test connector



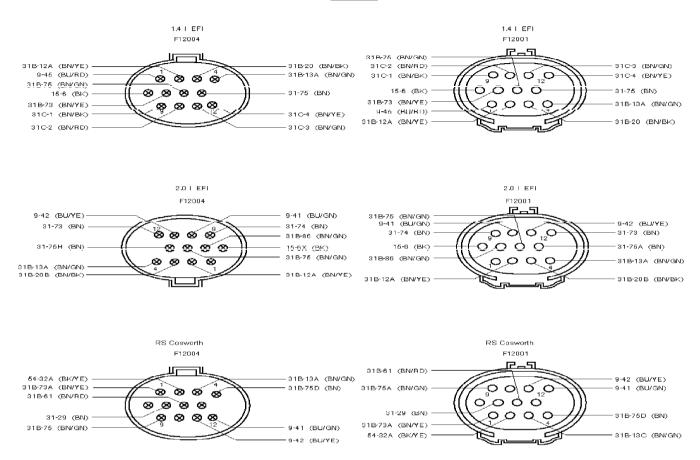


31B-87 (BN/BK)
54-15A (BK/RD)
54-15 (BK/RD)
31B-65 (BN/GN)
31B-65 (BN/GN)
31B-65 (BN/GN)
31B-67 (BN)

C1945 - N19 Reversing lamps switch

C1945 F03015 Valencia 54-7 (BK/BU) F03015 54-7 (BK/BU) F03015 F03005 F03005 54-7 (BK/BU) 54-7 (BK/BU) 54-7 (BK/BU) 54-7 (BK/BU) 54-8 (BK)

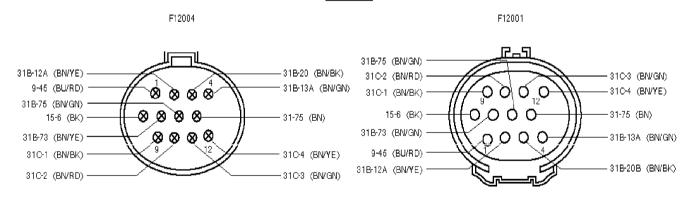
Printed by BoltPDF (c) NCH Software. Free for non-commercial use only.

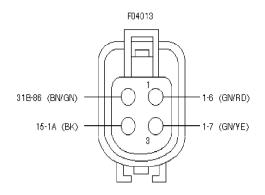


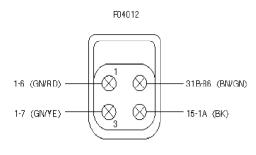


C1953

C1953

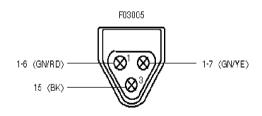


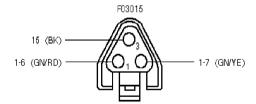


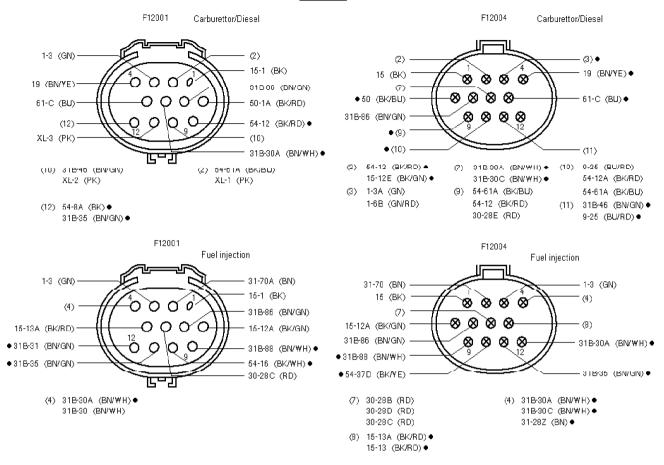


C1962

C1962





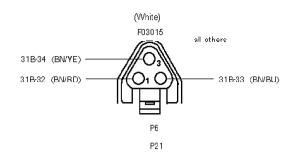


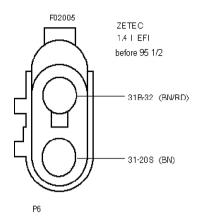
C1991 - D23 Diagnostic connector

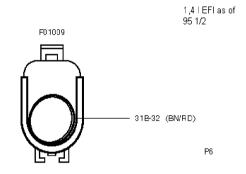


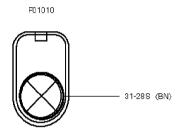
C1992 - P21 Idle adjust plug, P6 Octane adjust plug

C1992

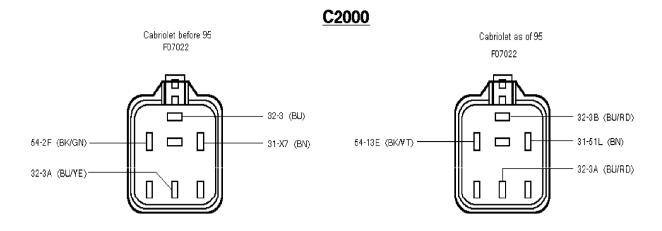




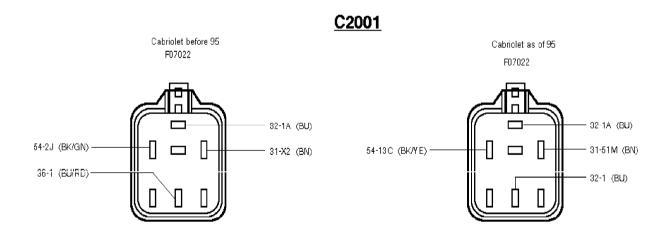




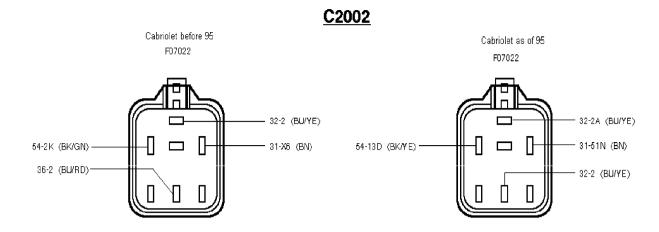
C2000 - K92 Power window relay, driver side rear



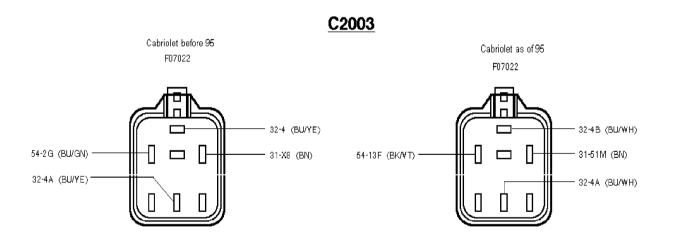
C2001 - K90 Power window relay, driver side front



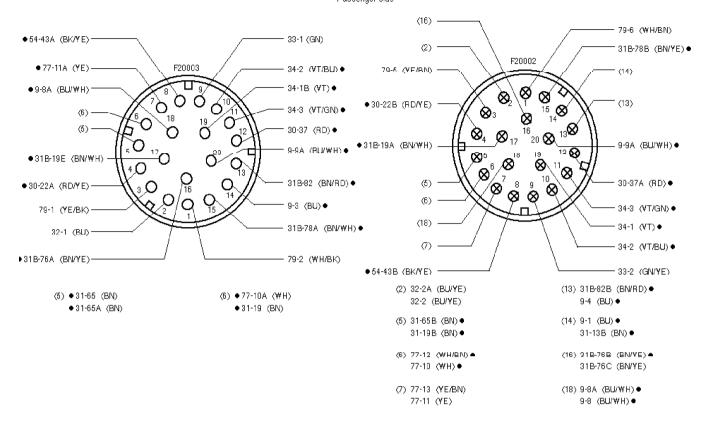
C2002 - K89 Power window relay, passenger side front



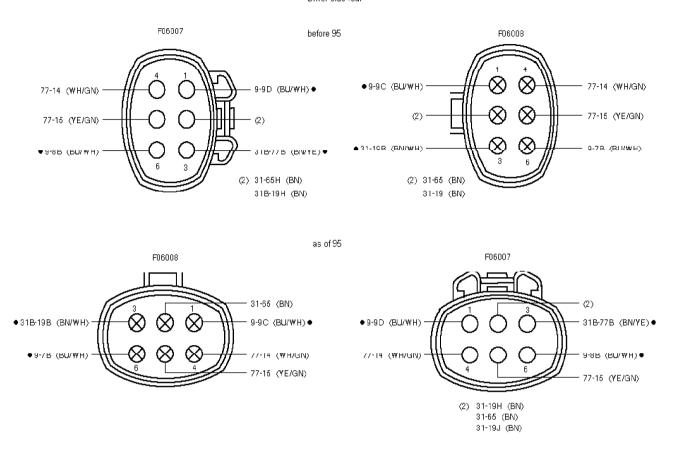
C2003 - K91 Power window relay, passenger side rear



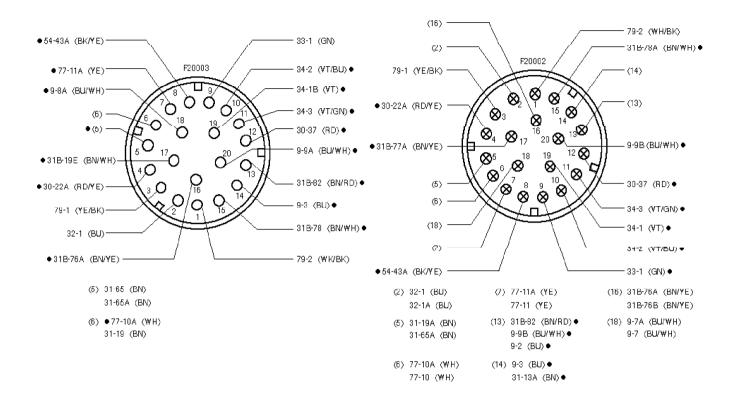
Passenger side



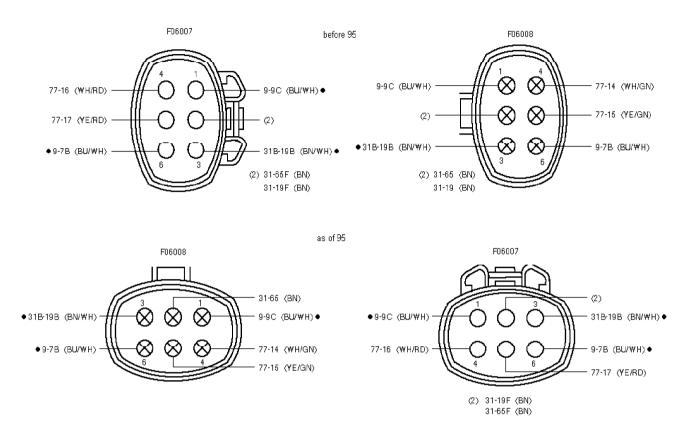
Driver side rear



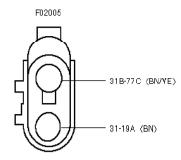
Driver side

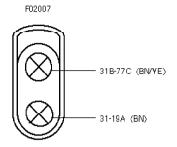


Passenger side rear

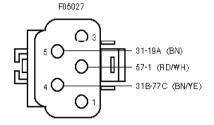


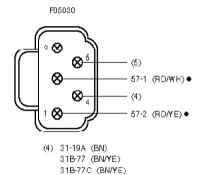
before 95





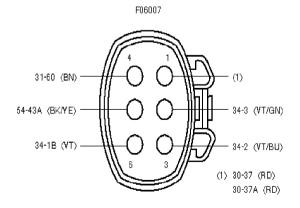
as of 95

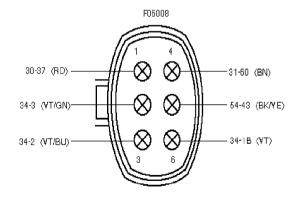


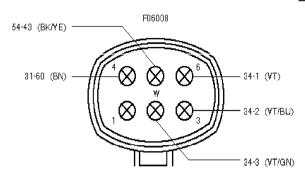


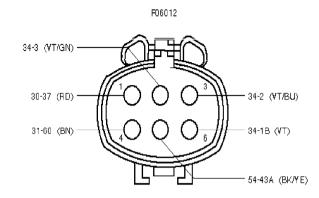
(5) 31-19A (BN) 31-19 (BN)

C2016



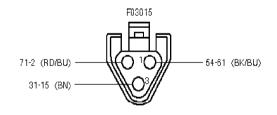


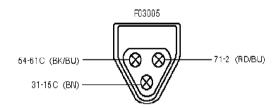


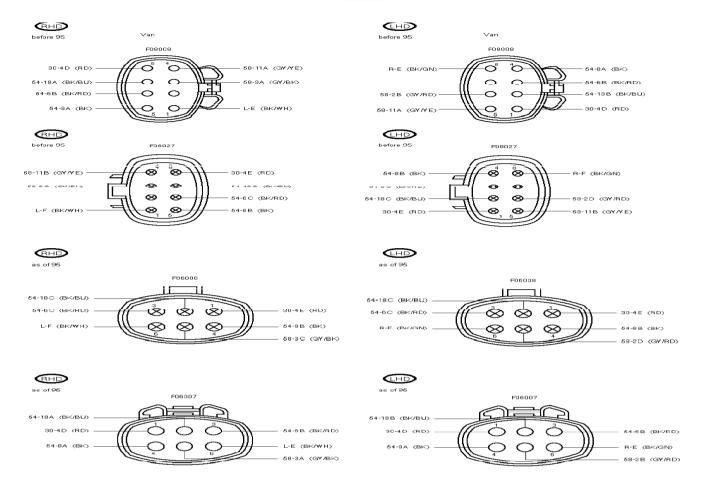


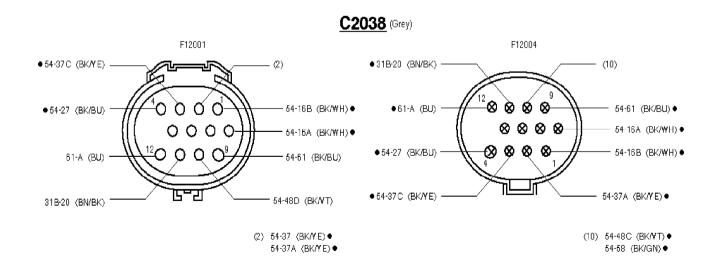
C2030

C2030



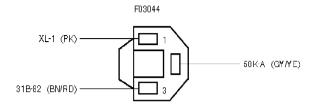




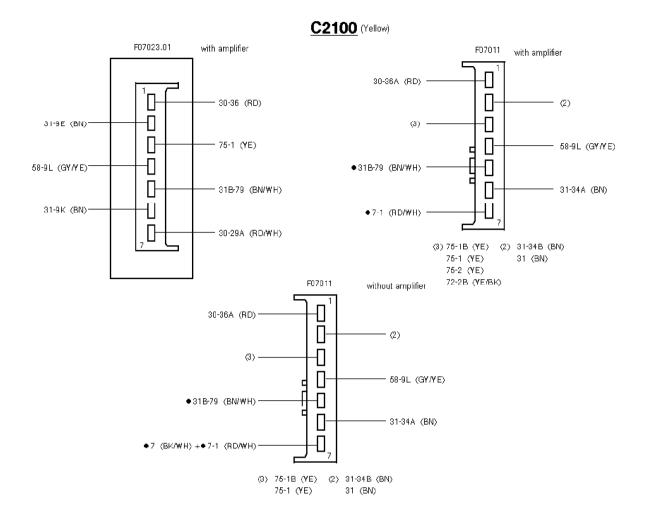


C2041 - H9 Buzzer

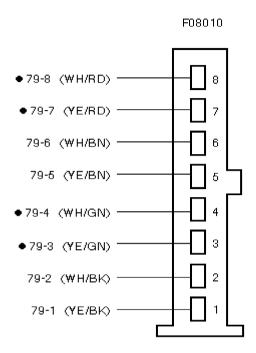
C2041



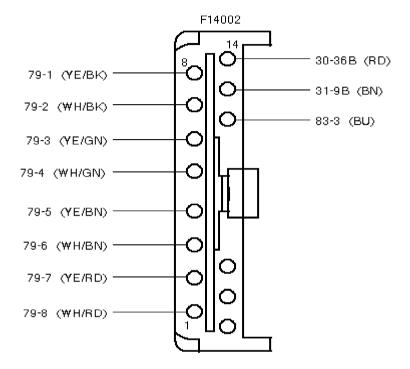
C2100 - A11 Radio



C2101 - A11 Radio

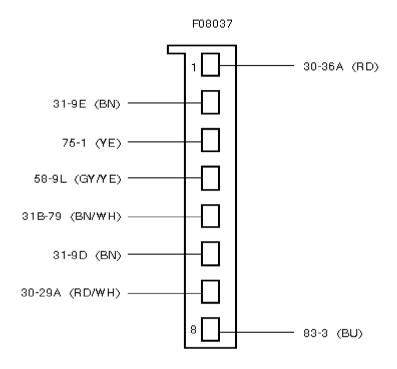


C2104 - A13 Front remote amplifier

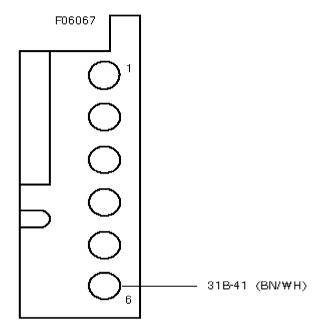


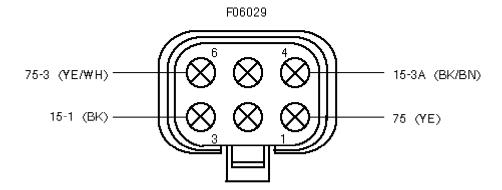
C2164 - A11 Radio

C2164 (Yellow)



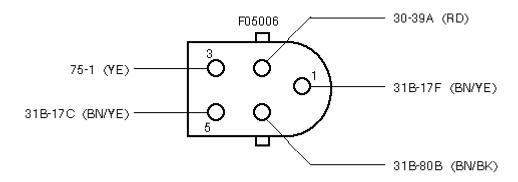
C2168 - A11 Radio



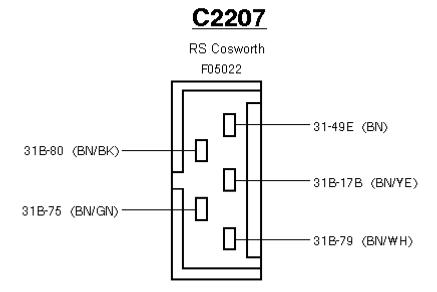


C2205 - D23 Diagnostic connector

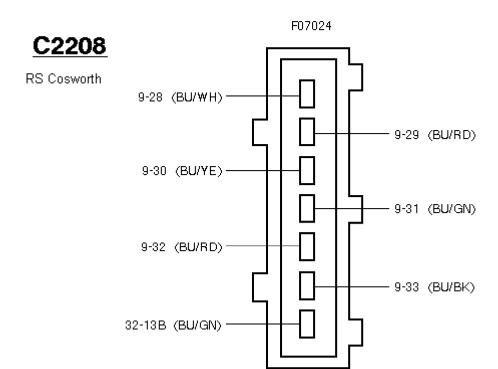
RS Cosworth



C2207 - N191 ABS Pressure switch

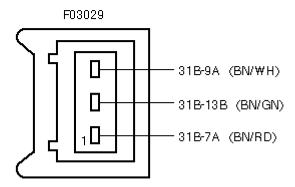


C2208 - A8 ABS Hydraulic control unit



C2209 - B61 ABS Deceleration sensor

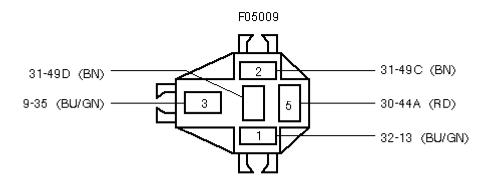
RS Cosworth



C2218 - K18 ABS Main relay

C2218 (Dark green)

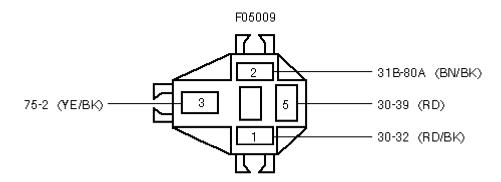
RS Cosworth



C2219 - K97 ABS Pump relay I

C2219 (Violet)

RS Cosworth

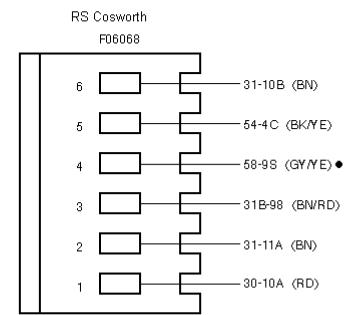


C2220 - K98 ABS Pump relay II

C2220 (Violet) RS Cosworth F05009 31B-17A (BN/YE) 9-35 (BU/GN) + 30-39C (RD) 15 (BK) 10 (Niolet) RS Cosworth 30-32B (RD/BK)

C2221a - A76 Minor gauge cluster

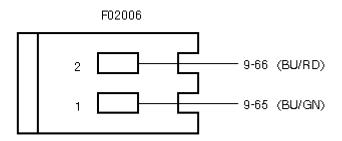
C2221a




C2221b - A76 Minor gauge cluster

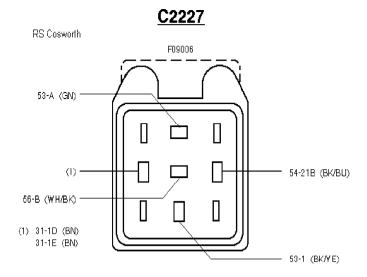
C2221b

RS Cosworth



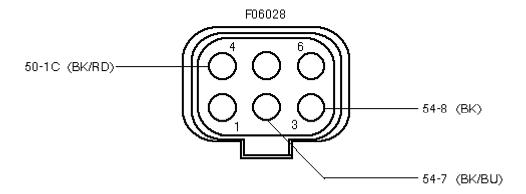
C2226





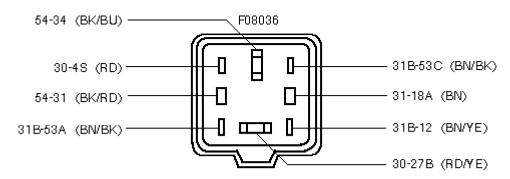
C2243






C2245 - K93 Radiator fan relay

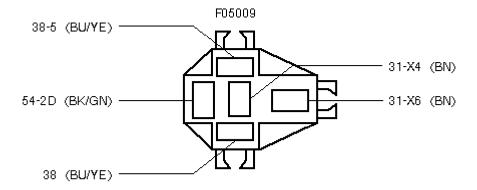
RS Cosworth



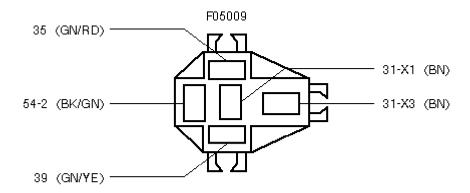




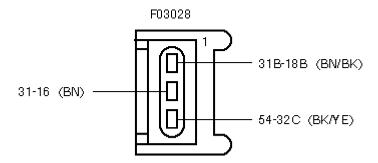
C2250 - K87 Power window relay I (global down)



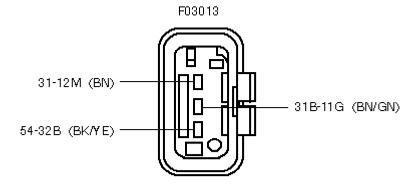
C2251 - K88 Power window relay II (global up)



C2253 - B49 Exhaust gas recirculation (EGR) valve position sensor

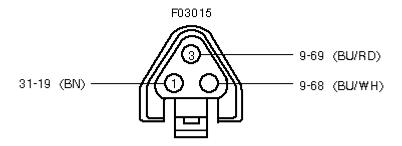


C2255 - B2 Manifold Absolute Pressure (MAP) sensor



C2256 - D19 Self-test input connector

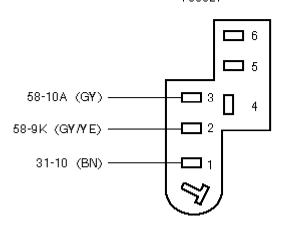
RS Cosworth



C2258 - A41 Illumination dimmer

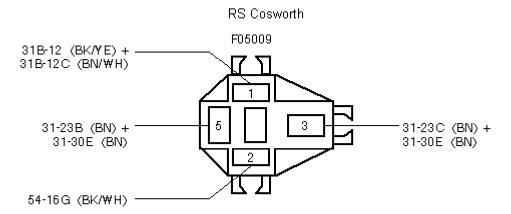
RS Cosworth

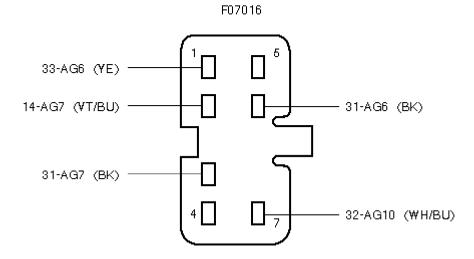
F06027



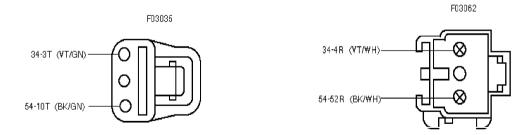
C2263 - K59 A/C Relay

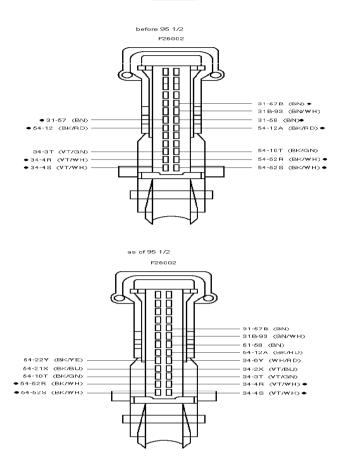
$\underline{\textbf{C2263}} \text{ (Yellow)}$





C2265 - P13 Clock spring



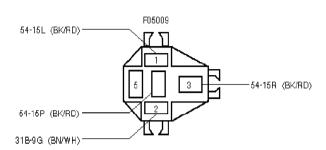


C2269



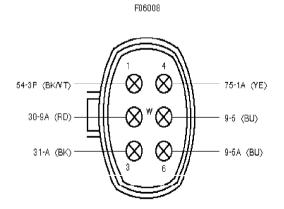
C2270 - K82 HEGO relay

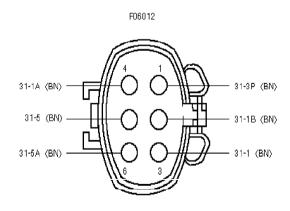
C2270 (Green)

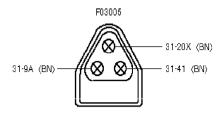


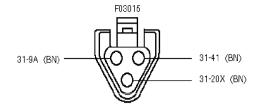
C2271

<u>C2271</u>



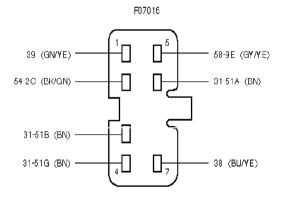




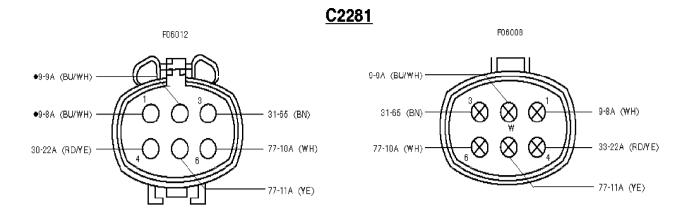


C2278 - N170 Power window switch global up/down

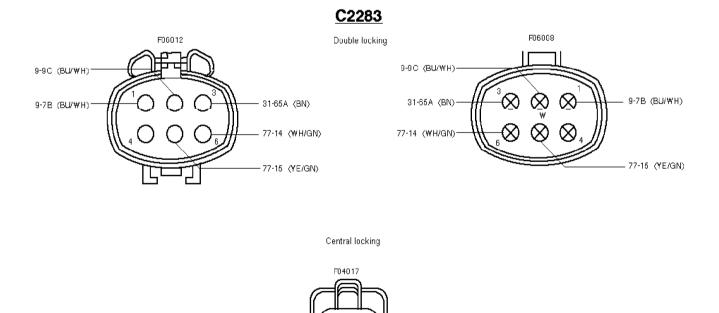
C2278



C2281 - M67 Door lock motor, driver's side, M68 Door lock motor, passenger's side



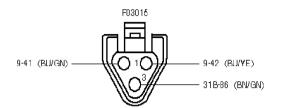
C2283 - M22 LH Rear door lock motor, M20 RH Rear door lock motor

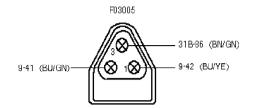


31-65 (BN)

77-15 (YE/GN)

77-14 (WH/GN)

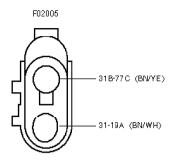


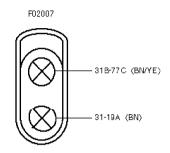


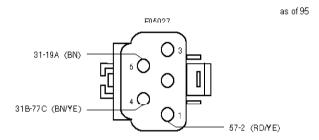


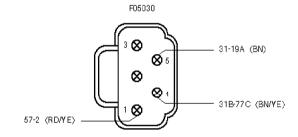
Cabriolet

before 95

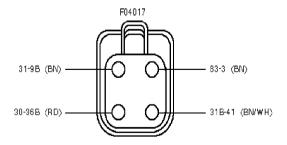


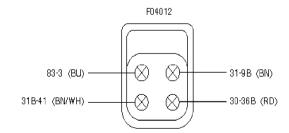






C2291





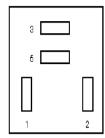
C3003 - K144 Main beam relay II



C3003

as of 95

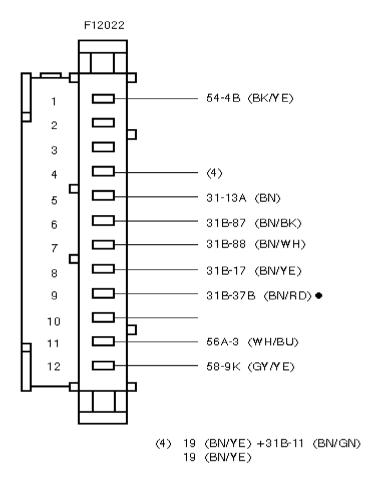
F04057



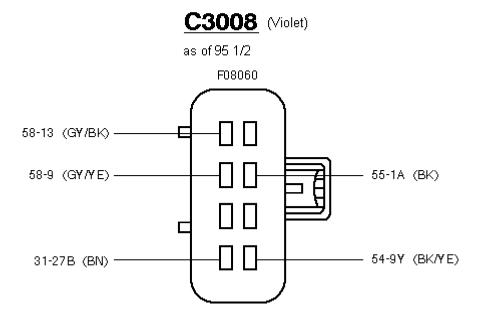
C3006 - A70 Instrument cluster

C3006 (White)

as of 95 1/2



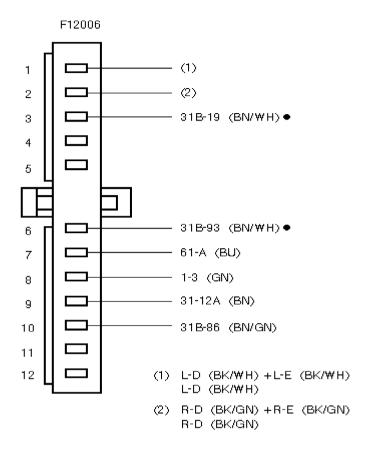
C3008 - N56 Front fog lamp switch



C3007 - A70 Instrument cluster

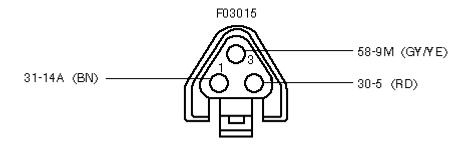
C3007 (Blue)

as of 95 1/2



C3009 - R2 Cigar lighter

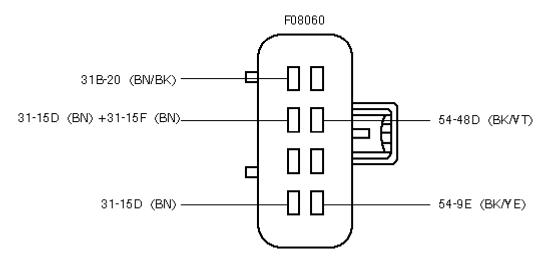
as of 95 1/2



C3010 - N91 Windscreen heater switch

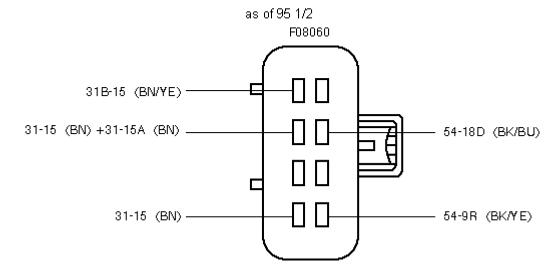
C3010 (Green)

as of 95 1/2



C3011 - N10 Rear window heater switch

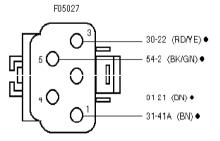
C3011 (Blue)

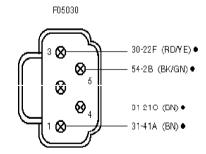


C3012

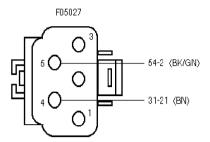
C3012

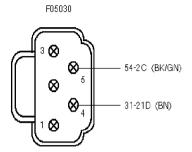
as of 95 1/2





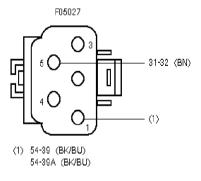
as of 95 1/2

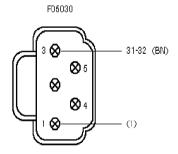




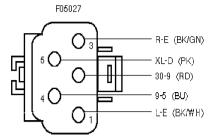
C3014 - A26 Sunroof unit

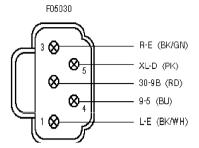
C3014





as of 95 1/2





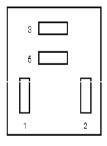
C3016 - K145 Main beam relay I



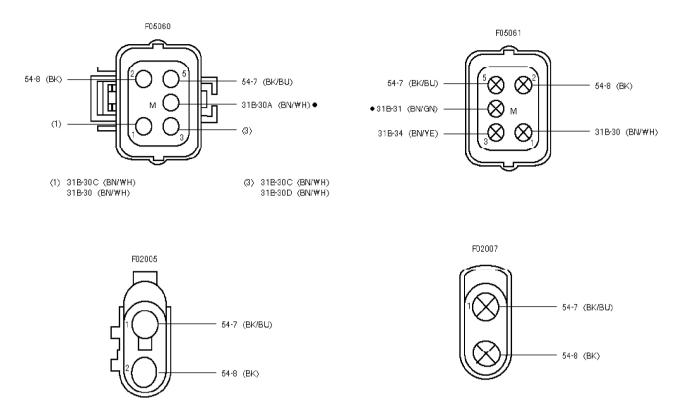
C3016

as of 95

F04067



as of 95

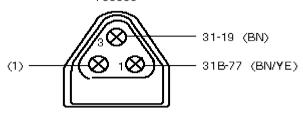


C3018 - N22 Tailgate/decklid switch

as of 95

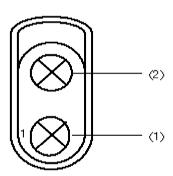
Higher option content

F03005



Lower option content

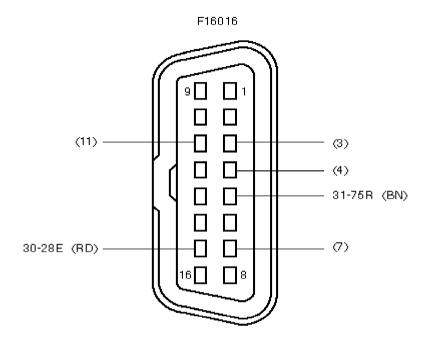
F02007



- (2) 31B-77C (BN/YE) 31B-77 (BN/YE)
- (1) 31-19A (BN) 31-X (BK) +31-19 (BN) 31B-19 (BN/WH)

C3020 - D20 Data Link Connector (DLC)

as of 95 1/2



- (3) 31B-40 (BN/GN) ◆
 - 9-71 (BU/YE) ●
 - 9-20 (BU/GN) •
- (4) 31-49B (BN) ◆ 31-49R (BN) ◆
- (7) 9-64 (BU/YE)
 - 31-20X (BN) ●
 - 9-64A (BU/YE) ●
 - 31-D (BK) ●
 - 31-10D (BN) ◆
- (11) 9-20 (BU/GN) 9-72 (BU/GN) ●

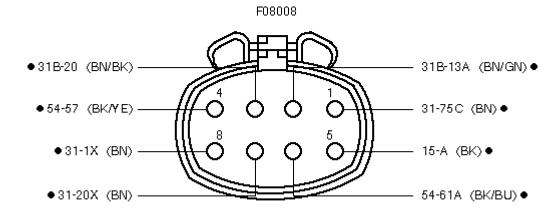
C3021 - K82 HEGO relay

ZETEC as of 95 1/-2 "96 EEC"emissions standard F05065 31-28X (BN) -5 31B-78 (BN/₩H) — 15-6X (BK) - 🛮 з

C3022 - A74 Diesel pump unit

31-28F (BN)

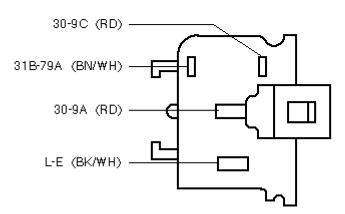
as of 95 1/2



C3023 - K43 LH Anti-theft flasher relay

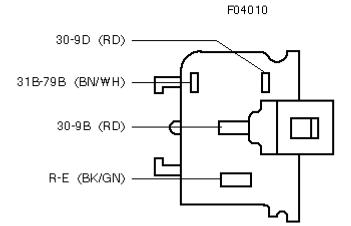
as of 95 1/2

F04010



C3024 - K44 RH Anti-theft flasher relay

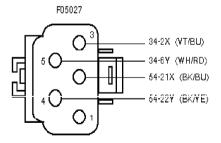
as of 95 1/2

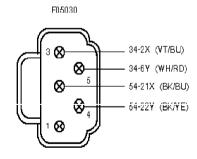


C3028

C3028 (Yellow)

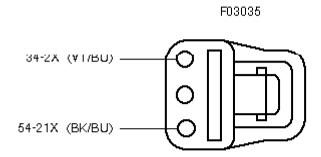
as of 95 1/2





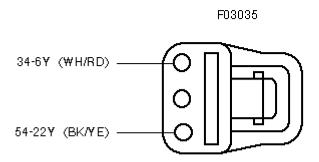
C3029 - A117 Seat belt tensioner, driver seat

as of 95 1/2

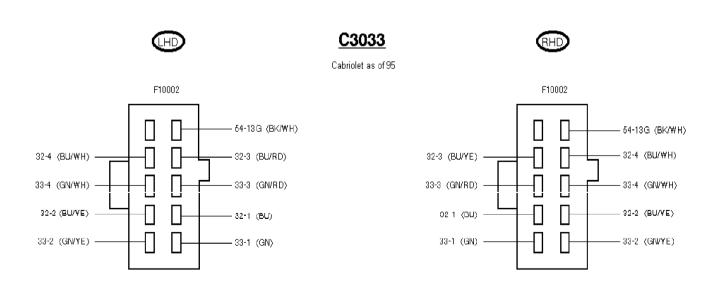


C3030 - A116 Seat belt tensioner, passenger seat

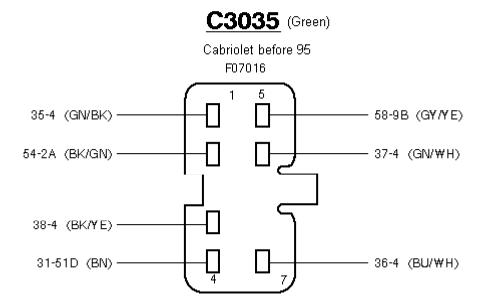
as of 95 1/2



C3033 - N260 Power window switch, centre console

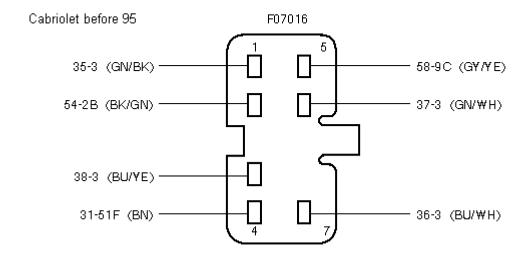


C3035 - N180 Power window switch, passenger side rear (centre console)

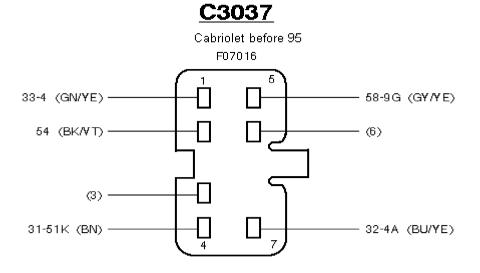


C3036 - N179 Power window switch, driver side rear (centre console)

C3036 (Black)

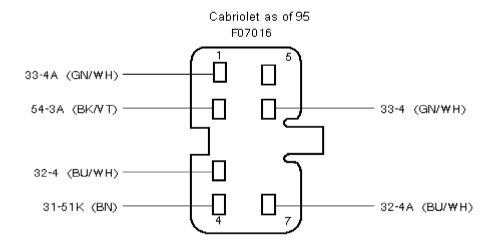


C3037 - N183 Power window switch, passenger side rear



(6) 35-4 (GN/BK)

37-4 (GN/WH)

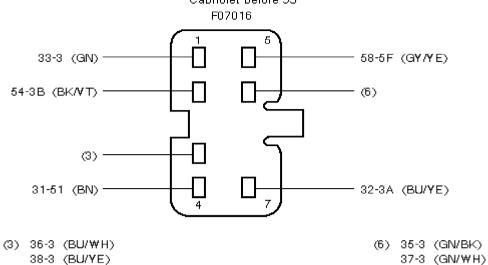


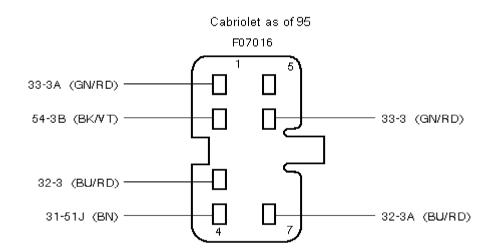
C3038 - N184 Power window switch, driver side rear

(3) 36-4 (BU/₩H)

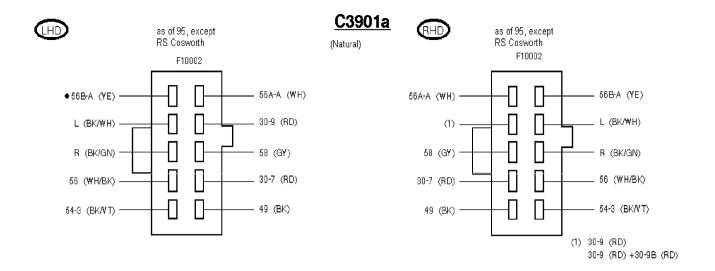
38-4 (BU/YE)

C3038Cabriolet before 95 F07016

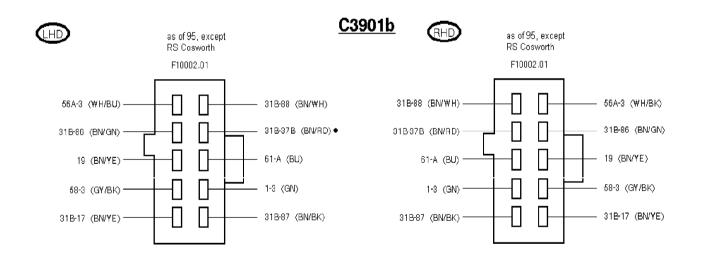




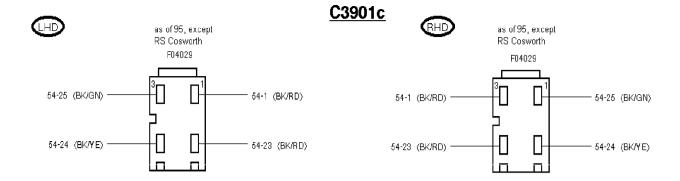
C3901a - P91 Central junction box (CJB)



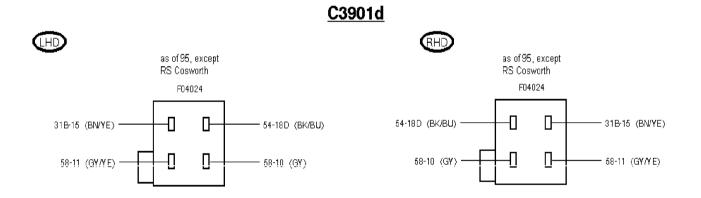
C3901b - P91 Central junction box (CJB)



C3901c - P91 Central junction box (CJB)



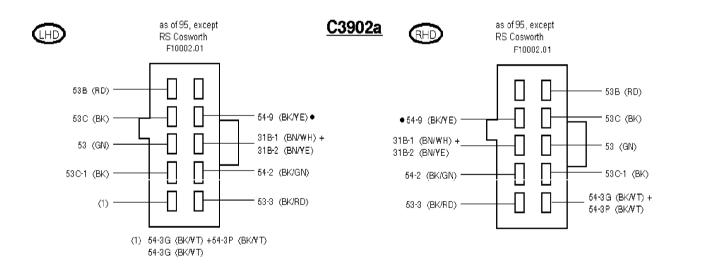
C3901d - P91 Central junction box (CJB)



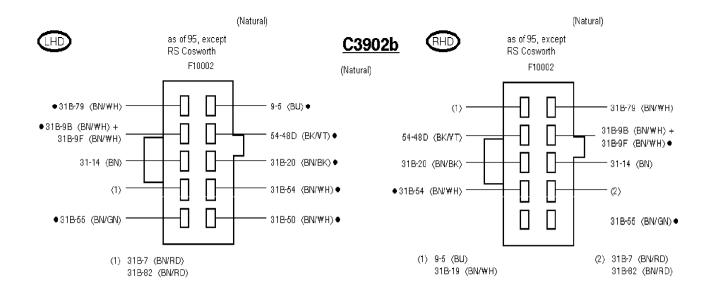
C3901e - P91 Central junction box (CJB)

C3901e RHD as of 95, except as of 95, except RS Cosworth RS Cosworth F04025 F04025 54-12A (BK/RD) ● 0 54-12A (BK/RD)

C3902a - P91 Central junction box (CJB)

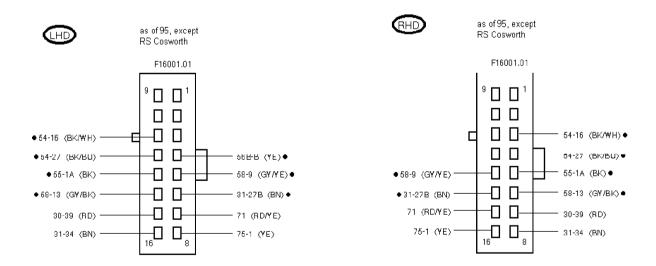


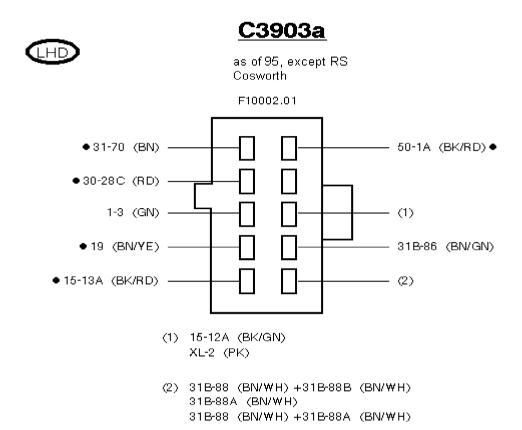
C3902b - P91 Central junction box (CJB)



C3902c - P91 Central junction box (CJB)

C3902c

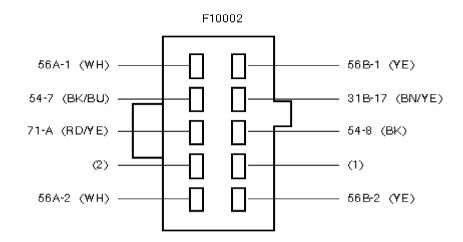




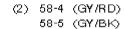
C3903b - P91 Central junction box (CJB)

C3903b (Natural)

as of 95



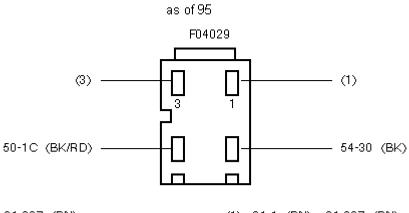
(1) 58-5 (GY/BK) 58-4 (GY/RD) LHD





C3903c - P91 Central junction box (CJB)

C3903c

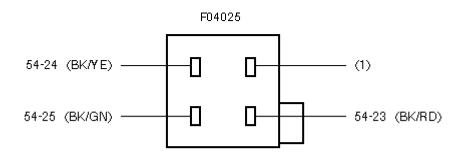


(3) 31-28Z (BN) 31-28Z (BN) +XL-3 (PK) XL-3 (PK) (1) 31-1 (BN) +31-28Z (BN) 31-1 (BN)

C3903d - P91 Central junction box (CJB)

C3903d

as of 95



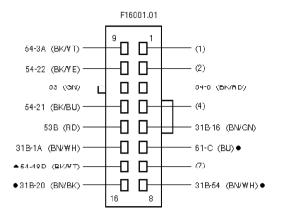
C3903e - P91 Central junction box (CJB)

C3903e

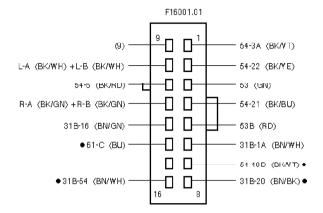




as of 95, except RS Cosworth



- (1) 53-1A (BK/YE) +54-61 (BK/BU) 53-1A (BK/YE)
- (2) L-A (BK/\(\Psi\)+L-B (BK/\(\Psi\)H) L-A (BK/\(\Psi\)H)
- (4) R-A (BK/GN) +R-B (BK/GN) R-A (BK/GN)
- (7) 31B-50 (BN/₩H) ◆ 31B-50 (BN/₩H) +31B-50A (BN/₩H)

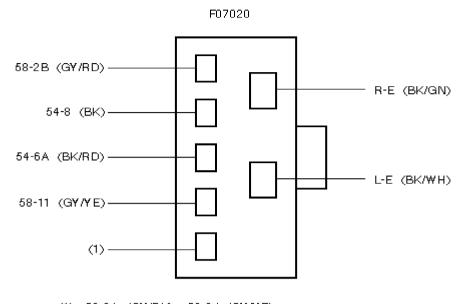


(9) 53-1A (BK/YE) +54-61 (BK/BU) 53-1A (BK/YE)

C3905a - P91 Central junction box (CJB)

C3905a

as of 95, except RS Cosworth

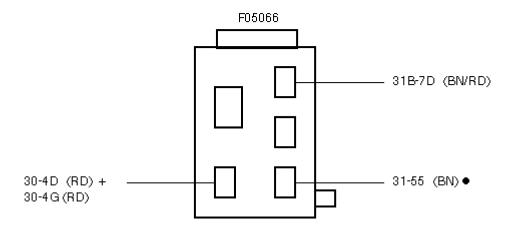


(1) 58-3A (GY/BK) +58-9J (GY/YE) 58-3A (GY/BK)

C3905b - P91 Central junction box (CJB)

C3905b

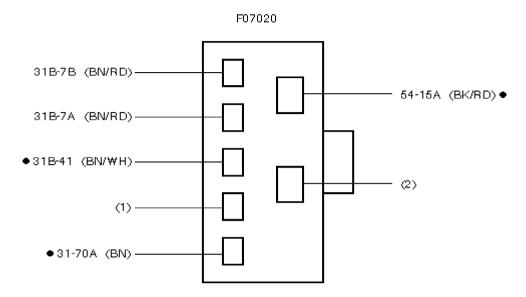
as of 95, except RS Cosworth



C3905c - P91 Central junction box (CJB)

C3905c

as of 95, except RS Cosworth

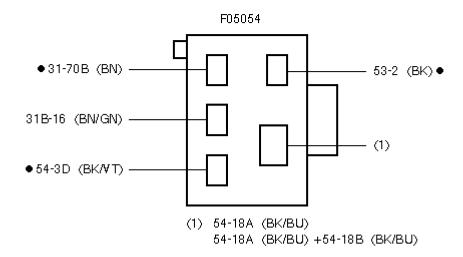


- (1) 31B-87 (BN/BK) 31-17 (BN)
- (2) 31-15 (BN) ◆ 54-15 (BK/RD) ◆

C3905d - P91 Central junction box (CJB)

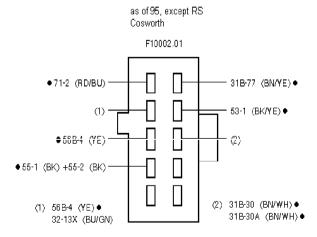
C3905d

as of 95, except RS Cosworth



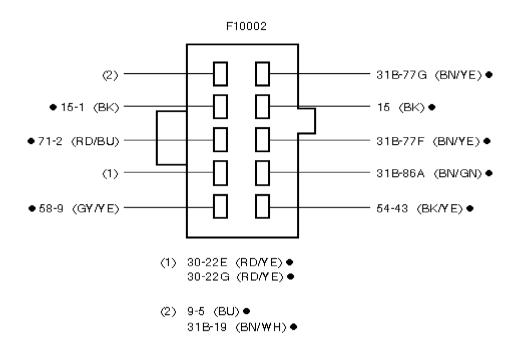
C3908 - P91 Central junction box (CJB)

C3908



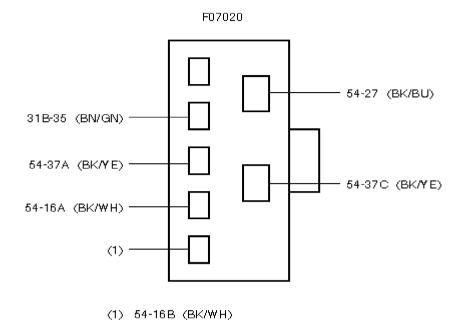
C3909a

as of 95, except RS Cosworth



C3910 - P91 Central junction box (CJB)

as of 95, except RS Cosworth

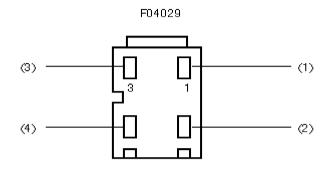


54-17B (BK)

C3909b - P91 Central junction box (CJB)

C3909b

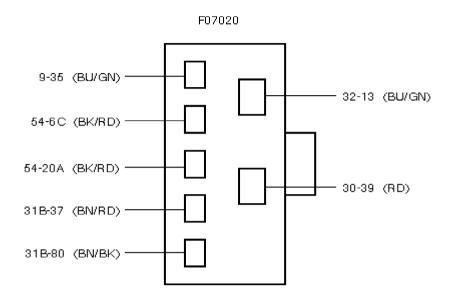
as of 95, except RS Cosworth



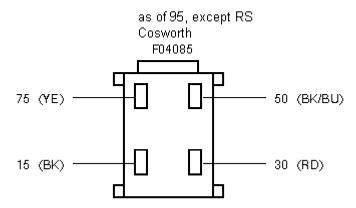
- (3) 31-21 (BN) 31-65 (BN) 31-32 (BN) +31-65 (BN)
- (1) 54-13 (BK/YE) ◆ 54-13 (BK/YE) +54-39 (BK/BU) ◆
- (4) 30-37A (RD) +30-37B (RD) 30-37 (RD) •
- (2) 30-22 (RD/YE) ◆ 30-22 (RD/YE) +30-22A (RD/YE) ◆ 30-22E (RD/YE)

C3911 - P91 Central junction box (CJB)

as of 95, except RS Cosworth

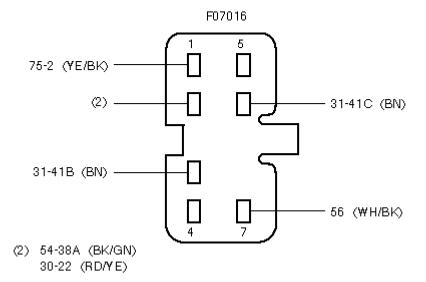


C3912 - P91 Central junction box (CJB)



C9000 - N97 Front seat adjust switch

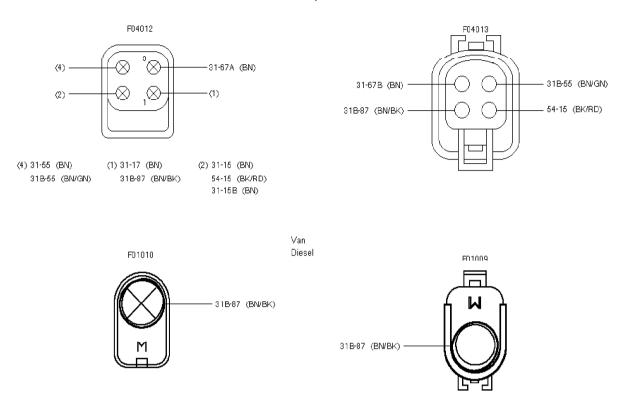
<u>C9000</u>



C9311

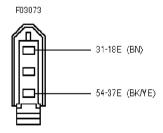


Van Fuel injection



C9649 - Y31 A/C Clutch solenoid


C9649



C9905 - A15 EEC IV module

(19) 9-64 (BU/YE)

(20) 31-81B (BN)



(39) 31B-9C (BN/WH) 31-55A (BN)

(4U) 31-9 M (BN)

(59) 31B-9E (BN/₩H) •

(60) 31-19A (BN)